
# Au J1708/J1587 Simulator V1.00A User Manual



All copyrights are reserved by Au Group Electronics. 2007-2013

This document can NOT be freely distributed without written approval from Au Group Electronics.



### **Table of Contents**

Chapter 1 - Introduction	
1.1. Major Hardware Features	
1.2. Major Operating Features	
1.3. Cables and power supply for Au SAE J1708/J1587 Simulators	
1.4. Eight Editions of Au SAE J1708/J1587 Simulators	5
1.4.1 Non-plus Editions:	6
1.4.2 Plus Editions:	
1.4.3 Supported parameters of each edition	6
1.4.3.1 Value Package Edition(s)	6
1.4.3.2 Engine Basic Edition(s)	
1.4.3.3 Engine Premium Edition(s)	7
1.4.3.4 Vehicle Platinum Edition(s)	7
1.5. License Upgrade and Support	8
1.6. Order information	9
Chapter 2 - Operating Instructions	10
2.1. Power On	
2.2. Operating Modes (Static/Dynamic)	10
2.3. Function of Push Buttons and LED Indication	10
Chapter 3 - Remote Terminal and Data Configuration	12
3.1. Step 1: Connect J1708/J1587 Simulator to PC and J1708 network	12
3.2. Step 2: Remote Control Au J1708 Simulator	
3.3. Display Panel – Engine Parameters for Value Package Plus Edition	14
3.4. Display Panel - Engine Parameters for Engine Basic Plus Edition	
3.5. Display Panel - Engine Warnings for Engine Premium Plus Edition	20
3.5.1. Water in fuel indicator (PID 97)	
3.5.2. Engine Attention / Warning Indicator Lamps (PID 44)	21
3.5.3. Engine Diagnostic Code (DC) and Occurrence count (OC) (PID 194)	21
3.6. Transmission / ABS Parameters for Vehicle Platinum Plus Edition	23
3.6.1. ABS and Transmission Attention / Warning Lamps (PID 44)	23
3.6.2. ABS Control Status (PID 49)	24
3.6.3. Transmission Retarder Status (PID 47)	24
3.6.4. Transmission Diagnostic Code (DC) and Occurrence count (OC) (PID 194)	
3.6.5. ABS Diagnostic Code (DC) and Occurrence count (OC) (PID 194)	26
3.6.6. ABS and Transmission Data Configuration	
3.7. Change Engine Message ID (For Plus Editions Only)	30
Appendex A - Remote Terminal Installation Guide	32
Appendex B - Firmware upgrade with Au PIC Serial Bootloader	
B-1 What's needed Before Install Au PIC Bootloader?	
B-2 How to Install Au PIC Bootloader?	
B-3 How to Use Au PIC Bootloader?	
Appendex C - License Management	38
C-1 What is needed to upgrade Au J1708/J1587 Simulator License?	
C-2 Step by Step License Upgrading Procedure	38



# **Chapter 1 - Introduction**

# 1.1. Major Hardware Features

Au SAE J1708/J1587 Simulators, a family of well designed devices, are capable of simulating most frequently used J1708/J1587 signals on J1708/J1587 network for new product development, validation, assembly-line testing, incoming inspection and business demonstration, etc. Au J1708 simulator can be connected to a J1708 network at the 9 pin "BUS" connector. The pin-out of the DB9 male "BUS" interface is illustrated in Figure 1-2.



Figure 1-1 Au J1708/J1587 Simulator




Figure 1-2 BUS Side DB9 male connector

Major hardware features are listed below:

Power supply: +12V~+14.2V DC, 250mA max

SAE J1708/J1587 Baud rate: 9600 bits/second

Bit Access Time: Per SAE J1708 Section 3.1 and Section 5.2.2.2

Inter-character bit time: ≤ 2 bit time
 Minimum Idle Time: 10 bit times

Maximum network length: 131 feet (40 meter)
Minimum capacity: 20 standard nodes
Enclosure color: Black or PC white

Compact size: 4-1/8" L X 1-3/4"W X 7/8"H (10.5 X 4.2 X 2 cm)

Operating temperature:
 -4 °F to 185 °F (-20 °C to 85 °C)

Ground: All assemblies using the J1708 link must have Common Ground References
 Wire: A minimum 18 AWG twisted-pair wire, with a minimum of one twist/inch

(360 °/2.54 mm) is required

1 buzzer

• 9 LED indicators: Power, Range, Warning\*, ▼0%, 20%, 40%, 60%, 80%, ▲ 100%

\* Warning LED is not used in Value Package and Engine Basic Editions.

3 push buttons: Simulated J1708 signals can be adjusted by push buttons: Menu, Down, Up

1 DB9 Male "BUS" Interface: For power supply and J1708 network connection, pin-out of the DB9 Male

bus interface is illustrated in figure 1-2.

1 RS232 interface: For firmware update, license management, remote control (Plus edition only).

Bus Termination shall not be used per SAE J1708 Section 4.4.

• TVS (Transient Voltage Suppressor) protection on J1708 bus

# 1.2. Major Operating Features

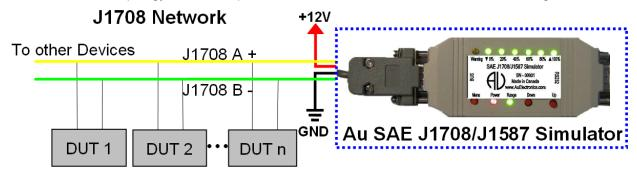
- Smart features: Recall last operating mode at power-on, capable of generating dynamic data, etc.
- Static mode or dynamic mode:
  - o Static mode: output static J1708 signals. In this mode, signal can be changed manually.
  - o Dynamic mode: automatically changes the output value of J1708 signals.
  - o Two modes can be switched easily
- Ease of use: Easy-to-operate design. No software setup experience or J1708 protocol configuration skill is required. After a network is physically connected, it will dynamically generate J1708 data when it enters dynamic mode.
- "Remote Terminal" software ("Plus" edition only): Control simulated J1708 signals from PC, and display simulated J1708 signals on a computer screen.
- All push button control functions are available on PC "Remote Terminal" software ("Plus" editions only)



- Annual support and minor upgrade services are available (SVS-SIM-J1708)
- Custom design is available upon request
- In-field firmware update capability
- Easy in-field license upgrade feature: Au J1708/J1587 Simulator Value Package edition can be upgraded to Engine Basic edition, Engine Basic edition can be upgraded to Engine Premium edition; Engine Premium edition can be upgraded to Vehicle Platinum edition. Non-plus edition can be upgraded to plus edition. Upgrade flowchart is shown in figure 1-7.

### 1.3. Cables and power supply for Au SAE J1708/J1587 Simulators

A typical J1708 network topology with a Non-plus edition of the J1708 simulator is illustrated in Figure 1-3.



Note 1: DUT (Device under Test)

#### Note 2: Bus-termination resistors shall not be used!!!

Figure 1-3 Typical J1708 network with Au J1708/J1587 Simulator Non-plus edition (No PC needed)

The following cables and power supply are optional components for different application, they are sold separately.

CBL-RS485-01

001 00105 01

A 4-wire pigtail cable, it can be used to connect Au J1708/J1587 simulator with power supply and J1708 network. One end of the cable is a DB9 connector which mates with the DB9 male connector at "BUS" side.

The other end of the cable consists of 4 pigtail wires which can connect power supply and J1708/J1587 network.

Red wire: Power supply, e.g. +12V DC Black wire: Ground White: J1708A+ Green: J1708B-





A 6-wire color coded cable which can be used for Au J1939 devices, Au J1708 devices. One end of the cable is DB9 female connector; it is designed to mate with Au devices on BUS side.

The other side of the cable is a pig tail with 3 pairs of twisted color coded wires:

Red wire: Power supply, e.g. +12V DC

Yellow wire: CAN High

Violet: J1708A+

Black wire: Ground

Green wire: CAN Low

Brown: J1708B-

CBL-J1708-02



Use J1708 diagnostic cable (Part#: CBL-J1708-02) with Au J1708 simulator, will not only simulate a truck J1708 signal, but also present the same diagnostic interface on truck and school buses.

On one end, it is a DB9 female connector. It will supply power, ground, J1708+, and J1708- to Au J1708 devices or third party devices.

On the other end, it includes a SAE 6-way rounded diagnostic receptacle with flange (e.g. Deutsch part #: HD10-6-12P) and a power supply jacket (2.1 mm positive center).

The power jacket is compatible with PWR-912V-CP, through which, it can supply power to all devices connected on the cable.



#### CBL-CAN-485-02



Use CBL-CAN-485-02 with Au J1939 or J1708 simulator, will not only simulate a truck J1939/J1708 signal, but also present the same diagnostic interface on truck and school buses.

On one end, it is a DB9 female connector. It will supply power, ground, CAN-H, CAN-L, J1708+, and J1708- to Au J1708 devices or Au J1939 devices or third party devices designed by J1939-11, J1708/J1587 and J1939-15 specification.

The other end is a rounded Deutsch HD10 9-way Receptacle with Flange (e.g. Deutsch part #: HD10-9-1939P) and a Power Supply Jacket (2.1 mm Positive center).

The power jacket is compatible with AC/DC power supply (PWR-912V-CP), through which, it can supply power to all devices connected on the cable.

#### PWR-912V-CP



Wall mount AC/DC power supply can supply power to all devices connected to CBL-J1708-02 or CBL-CAN-485-02.

#### Specification:

- \* Positive center
- \* Connector style: 2.1mm I.D. x 5.5mm O.D. x 12mm Female (compatible with the power jacket of CBL-J1708-02 and CBL-CAN-485-02)
- \* Voltage input: 110~120V AC Input
- \* Voltage output: 12V DC
- \* Current output: 500mA Max.
- \* Inrush current: 40A Maximum
- \* Power: 6.0W
- \* Line Regulation: +/- 2%
- \* Load Regulation: +/- 5%

CBL-RS232-01



RS232 Serial Extension Cable can be used to connect computer Serial port to Au J1939 / J1708 products (on RS232 Side).

#### Major Features:

- \* Fully shielded to prevent unwanted EMI/RFI interference
- \* Fully molded connectors with thumbscrews provide a quick and easy connection every time
- \* Connectors: DB9 Male to DB9 Female
- \* All 9 connector pins are wired straight through

CBL-USB-232



The USB to Serial Converter cable can be used to connect computer USB port to Au J1939 / J1708 products (on RS232 Side).

It acts as a bridge between a USB port and a standard Serial (RS232) port.

It is Vista, Win7, and XP compatible.

Three LED are included, Power, TX and RX. Power LED is on when USB power is supplied. TX LED will blink when COM port is transmitting. RX LED will blink when COM port is receiving.

It is compatible with all Au Group Electronics system products, J1939 Simulators, J1708 Simulators, FMS Simulators, J1939 Interpreters, J1708 Interpreters, J1939 MCS, and J1939 DCS.

# 1.4. Eight Editions of Au SAE J1708/J1587 Simulators

Eight editions of Au SAE J1708/J1587 simulator are provided to meet various users' needs (4 non-plus editions and 4 plus editions).



### 1.4.1 Non-plus Editions:

Au J1708/J1587 Simulator **non-plus** editions are stand-alone devices. They can be operated independently without a PC. A typical J1708 network topology with Au J1708/J1587 Simulator non-plus edition is illustrated in Figure 1-3. Full range of J1708/J1587 signals can be generated by controlling 3 push buttons.

#### 1.4.2 Plus Editions:

Au J1708/J1587 Simulator **plus** editions have all the functions of **non-plus** edition, plus **PC Remote Terminal** program and MID management feature. Like the non-plus editions, all the plus editions can still work independently without a PC. The optional remote terminal software can be used to control and display simulated J1708/J1587 data:

### Plus Edition = Non-plus Edition + PC Remote Terminal Program + MID Management

Au J1708/J1587 Simulator plus edition can be connected to PC serial (COM) port through a RS232 serial extension cable (Part#: CBL-RS232-01), as shown in Figure 1-5.




Figure 1-5 Connection of J1708/J1587 Simulator plus editions to PC with RS232 port

For PCs with USB port, a USB to RS232 converter cable (Part#: CBL-USB-232) can be used, as shown in Figure 1-6.



Figure 1-6 Connection of J1708/J1587 Simulator plus editions to PC with USB port

# 1.4.3 Supported parameters of each edition

All the editions have the following basic function:

- Push buttons (Up & Down) are used in "static mode" to adjust data outputs
- In "dynamic mode", data cycles automatically in its SAE defined range
- LED indicates the control step value and reflect push button operations
- Buzzer sound also reflects push button inputs, it can be enabled/disabled
- Each edition has a different list of supported parameters and MID.

### 1.4.3.1 Value Package Edition(s)

1 fixed Engine Message ID for Non-Plus Edition: 128 (Engine #1)

6 adjustable Engine Message ID for Plus Edition: 128 (Engine #1) 175 (Engine #2) 183 (Engine #3)

184 (Engine #4) 185 (Engine #5) 186 (Engine #6)

8 Supported Engine PID parameters (default: TX only):



- Request Parameter (PID: 0, RX only)
- o Component-Specific Request (PID: 128, RX only)
- o Percent Engine Load (PID: 92)
- o Engine Oil Pressure (PID: 100)
- Engine Coolant Temperature (PID: 110)
- Fuel Rate (Instantaneous) (PID: 183)
- o Engine Speed (PID: 190)
- o Engine Hour\* (PID: 247)
  - \* On Request per SAE J1587 definition

### 1.4.3.2 Engine Basic Edition(s)

1 fixed Engine Message ID for Non-Plus Edition: 128 (Engine #1)

**6 adjustable Engine Message ID for Plus Edition:** 128 (Engine #1) 175 (Engine #2) 183 (Engine #3) 184 (Engine #4) 185 (Engine #5) 186 (Engine #6)

#### 23 supported Engine PID parameters:

- Includes all 8 parameters supported by value package edition
- Engine Basic parameters (15):
  - Second Fuel Level (Right Side) (PID: 38)
    - Parking Brake Switch Status (PID: 70)
    - Road Speed (MPH) (PID: 84)
    - o Cruise Control Status (PID: 85)
    - o Power Takeoff Status (PID: 89)
    - Percent Accelerator Pedal Position (PID: 91)
    - o Fuel Level (PID: 96)
    - o Boost Pressure (PID: 102)
    - Engine Intake Manifold Temperature (PID: 105)
    - Battery Potential (Voltage), Switched\* (PID: 158); (\* On Request per SAE J1587 definition)
    - Battery Potential (Voltage) (PID: 168)
    - Instantaneous Fuel Economy (PID: 184)
    - o Trip Distance (PID: 244)
  - o Total Vehicle Distance (PID: 245)
  - System Diagnostic Code and Occurrence Count Table (No warning code, heart beat only) (PID: 194)

#### 1.4.3.3 Engine Premium Edition(s)

1 fixed Engine Message ID for Non-Plus Edition: 128 (Engine #1)

**6 adjustable Engine Message ID for Plus Edition:** 128 (Engine #1) 175 (Engine #2) 183 (Engine #3) 184 (Engine #4) 185 (Engine #5) 186 (Engine #6)

### 27 Engine PID Parameters Supported:

- Includes all 23 parameters supported by Engine Basic edition
- Engine Premium parameters (4):
  - o Attention/Warning Indicator Lamps Status (PID: 44)
  - Water in Fuel Indicator (PID: 97)
  - Transmitter System Diagnostic Code and Occurrence Count Table (PID: 194)
  - Multisection Parameter (PID: 192)

### 1.4.3.4 Vehicle Platinum Edition(s)

1 fixed Engine Message ID for Non-Plus Edition: 128 (Engine #1)
1 fixed Transmission Message ID for Non-Plus Edition: 130 (Transmission)
1 fixed ABS Message ID for Non-Plus Edition: 136 (Power Unit)

6 adjustable Engine Message ID for Plus Edition: 128 (Engine #1) 175 (Engine #2) 183 (Engine #3)

184 (Engine #4) 185 (Engine #5) 186 (Engine #6)

3 adjustable Transmission Message ID for Plus Edition: 130 (Transmission)

176 (Additional Transmission) 223 (Shift-Console, Primary)



#### 6 adjustable ABS Message ID for Plus Edition:

136 (Power Unit) 137 (Trailer #1) 138 (Trailer #2) 139 (Trailer #3) 246 (Trailer #4) 247 (Trailer #5)

#### 44 Engine/Transmission/ABS PID Parameters Supported:

- Includes all 27 parameters supported by Engine Premium edition
- Vehicle Platinum parameters (17):

### 8 Supported ABS PID list (default: TX only):

- ABS Road Speed (PID: 84)
- o Battery Potential (Voltage) (PID: 168)
- o Brake Primary Pressure (PID: 117)
- Brake Secondary Pressure (PID: 118)
- o ABS Control Status (PID: 49)
- Attention/Warning Indicator Lamps Status (PID: 44)
- Transmitter System Diagnostic Code and Occurrence Count Table (PID: 194)
- Multisection Parameter (PID: 192)

### 9 Supported Transmission PID list (default: TX only):

- Transmission Output Shaft Speed (PID: 191)
- Hydraulic Retarder Oil Temperature (PID: 120)
- o Retarder Status (PID: 47)
- o Transmission #1 Oil Temperature (PID: 177)
- Transmission Range Selected (PID: 162)
- Transmission Range Attained (PID: 163)
- Attention/Warning Indicator Lamps Status (PID: 44)
- Transmitter System Diagnostic Code and Occurrence Count Table (PID: 194)
- o Multisection Parameter (PID: 192)

### 1.5. License Upgrade and Support

- The license for Au J1708 Simulator can be in-field upgraded to higher edition with a license management toolset: e.g. upgrade an Au J1708 Simulator from Value Package edition to Engine Basic edition (LICJ1708-001) or from Engine Basic edition to Engine Premium edition (LICJ1708-002) or from Engine Premium edition to Vehicle Platinum edition (LICJ1939-003). "Non-Plus" edition is also able to be upgraded to "Plus" editions (LICJ1708-004).
- Software code (firmware) can be in-field updated by using Au PIC Bootloader. For instance, updated firmware code or custom-made codes can be re-programmed to gain new or special features.
- One year support and minor upgrade service is available (SVS-SIM-J1708).

License upgrading flow chart for the 8 editions of SAE J1708 Simulator is summarized in Figure 1-7.

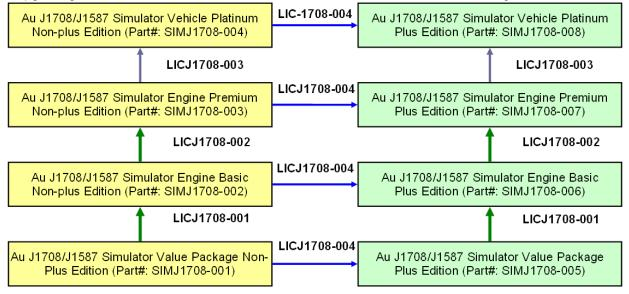


Figure 1 – 7 J1708 Simulator License Upgrade procedure



### 1.6. Order information

All of Au J1708/J1587 Simulators, accessories, and license upgrade are available to be ordered at Au Group Electronics on-line store: <a href="http://www.auelectronics.com/products/system/simj1708.html">http://www.auelectronics.com/products/system/simj1708.html</a>
Part # are listed in Table 1-1

Table 1-1 Part number list for Au J1708/J1587 Simulator, accessories, license upgrade code

	Au SAE J1708 Simulator, Accessories, and Service	Part #
	Au J1708 Simulator Value Package Edition	SIMJ1708-001
Non-Plus Edition	Au J1708 Simulator Engine Basic Edition	SIMJ1708-002
Non-1 lus Edition	Au J1708 Simulator Engine Premium Edition	SIMJ1708-003
	Au J1708 Simulator Vehicle Platinum Edition	SIMJ1708-004
	Au J1708 Simulator Value Package Plus Edition	SIMJ1708-005
Plus Edition	Au J1708 Simulator Engine Basic Plus Edition	SIMJ1708-006
Flus Edition	Au J1708 Simulator Engine Premium Plus Edition	SIMJ1708-007
	Au J1708 Simulator Vehicle Platinum Plus Edition	SIMJ1708-008
	4-wire cable for power supply and J1708 network connection	CBL-RS485-01
	6-wire cable for power supply and J1939/J1708 network connection	CBL-CAN-485-01
	4-wire Au J1708 diagnostic cable with DB9 female connector, HD10 Serial 6-way Receptacle and Power Jacket.	CBL-J1708-02
Accessories	6-wire CAN /J1708 Cable with DB9 female Connector, HD10 Serial 9-way Deutsch Receptacle and Power Jacket	CBL-CAN-485-02
	12V Wall mount AC/DC power supply, positive center, 110V input	PWR-912V-CP
	RS232 Serial Extension Cable (for computer with RS232 port)	CBL-RS232-01
	USB to RS232 Serial Convert Cable (for computer with USB port )	CBL-USB-232
Service	1 year support and minor upgrades for Au J1708 Simulator	SVS-SIM-J1708
	From Value Package Edition to Engine Basic Edition	LICJ1708-001
License Upgrade	From Engine Basic Edition to Engine Premium Edition	LICJ1708-002
Licelise Opgrade	From Engine Premium Edition to Vehicle Platinum Edition	LICJ1708-003
	From Non-Plus Edition to Plus Edition	LICJ1708-004



# **Chapter 2 - Operating Instructions**

Au J1708/J1587 Simulators can run all functions independently without a PC. It can be operated by just controlling 3 push buttons: Menu, Down and Up.

#### 2.1. Power On

Plug in a 4-wire cable (e.g. Au Part#: CBL-RS485-01) to the Au J1708/J1587 Simulator DB9 male connector on **BUS** side. When the CBL-RS485-01 cable is used, connect the **Red** wire to  $+12 \sim +14.2 \text{V}$  DC power supply, **Black** wire to ground, **White** wire to J1708 A +, **Green** wire to J1708 B -. The **Power** LED on simulator will light up, and simulator will resume the last saved operating mode (static mode or dynamic mode).

Note: the 4-wire cable (CBL-RS485-01) is color coded as shown in Figure 1-4 and can be ordered separately.

### 2.2. Operating Modes (Static/Dynamic)

After power on, Au J1708/J1587 Simulator will work in either static mode or dynamic mode.

- **Static mode**: Au J1708/J1587 Simulator generates steady J1708 signals. In this mode, two push buttons (**Up** and **Down**) can be used to change the data outputs. When no button is pushed, all data will stay unchanged.
- Dynamic mode: The value of all data will change automatically every second in SAE J1587 defined range.
- Switch between dynamic mode and static mode: press and hold both Menu and Up buttons until a long beep is heard (if buzzer is enabled); or both the "▼0% LED" and the "▲100% LED" flip their status (from on to off or vice versa)

### 2.3. Function of Push Buttons and LED Indication

There are 3 push buttons (**Menu**, **Down**, **Up**) and 9 LEDs (Figure 2 -1) on each Au J1708 Simulator device. Each LED is named after its function.

Note: Warning function is not applicable in Value Package Editions and Engine Basic Editions.

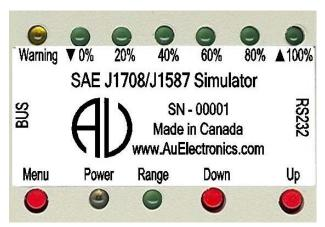


Figure 2-1 Push buttons and LEDs on Au J1708 Simulator

The push button functions are summarized in Table 2-1.

Table 2-1 Summary of push button functions on Au J1708 Simulator

Push Button Operation	Function
Press <b>Down</b> button	Decrease all simulated data until they reach the lowest value
Press <b>Up</b> button	Increase all simulated data until they reach the highest value
Press <b>Menu</b> button	Warnings ON/Off control for Engine Premium and Vehicle Platinum edition. (It is not used in Value Package edition and Engine Basic edition.)
Press & hold both <b>Down</b> + <b>Up</b> button	Buzzer ON / OFF control
Press & hold both <b>Menu + Up</b> button	Switch between Static / Dynamic mode



All simulated J1708 data can be changed within SAE J1708/j1587 protocol defined range from 0 to 100 control steps (named 0% to 100% control step value from now on), 6 LED are used to identify the control step value in the range of 0%, 20%, 40%, 60%, 80%, and 100%.

The control step value vs. LED indicator status is summarized in Table 2-2.

Table 2-2 Control step value vs. LED indicator status (in Static Mode)

Step	Operation	LED Status
1	Connect +12~+14.2 V DC power supply	<b>Power, Range</b> LED on, other LED recall the last saved status at Static mode
2	Press <b>Down</b> button	▼0% LED on/off
3	Continue press <b>Down</b> button until control step value = 0%	▼0% LED blink
4	Press <b>Up</b> button	▲100% LED on/off
5	Continue press <b>Up</b> button for control step value 1 to 19%	Power, Range LED constant on
6	Continue press <b>Up</b> button for control step value 20%	Power, Range LED on, 20% LED Blink
7	Continue press <b>Up</b> button for control step value 21 to 39%	Power, Range LED on, 20% LED on
8	Continue press <b>Up</b> button for control step value 40%	Power, Range, 20% LED ON, 40% LED Blink
9	Continue press <b>Up</b> button for control step value 41 to 59%	Power, Range, 20%, 40% LED on
10	Continue press <b>Up</b> button for control step value 60%	Power, Range, 20%, 40% LED on, 60% LED blink
11	Continue press <b>Up</b> button for control step value 61 to 79%	Power, Range, 20%, 40%, 60% LED on
12	Continue press <b>Up</b> button for control step value 80%	Power, Range, 20%,40%, 60% LED on, 80% LED blink
13	Continue press <b>Up</b> button for control step value 81 to 99%	Power, Range, 20%, 40%, 60%, 80% LED on
14	Continue press <b>Up</b> button for control step value 100%	Power, Range, 20%, 40%, 60%, 80% LED on, ▲ 100% blink

Following paragraph will explain how to use the Remote Terminal GUI (Graphic User Interface) to remote control the J1708/J1587 Simulator plus edition.



# **Chapter 3 - Remote Terminal and Data Configuration**

As an option of added ease of use, PC software "Remote Terminal" is provided to control and display simulated J1708 signals from a personal computer (PC) (through RS232 interface) for plus edition of Au J1708/J1587 Simulator.

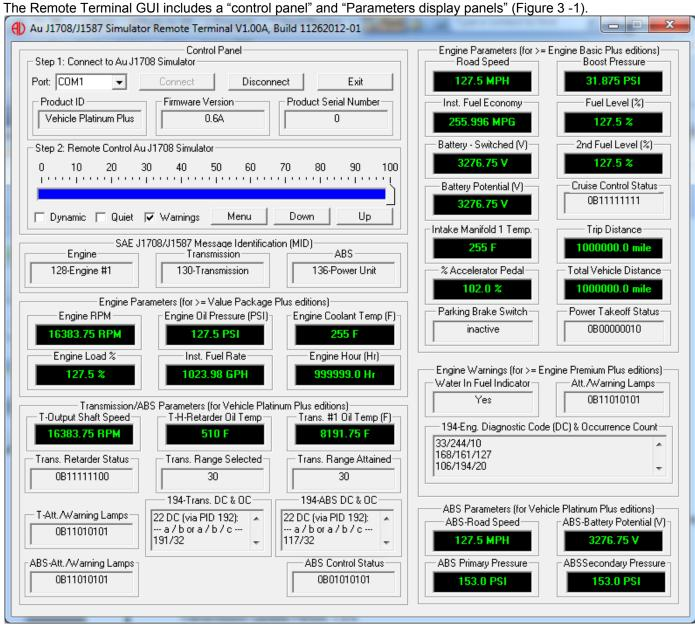


Figure 3-1

PC Remote Terminal for J1708/J1587 Simulator

# 3.1. Step 1: Connect J1708/J1587 Simulator to PC and J1708 network

Typical connection of Au J1708 Simulator in J1708 network is illustrated in Chapter 1, Figure 1-3.

- a. Connect J1708 simulator to power supply and a J1708 network on the BUS side,
- b. Connect J1708 simulator to a PC on the RS232 side. (Two options are available for connecting J1708 Simulator to PC, please refer to Figure 1-5 and Figure 1-6 in Chapter 1.)
- c. On the Remote Terminal GUI, select serial port from the "Port" drop down list.
- d. Click "Connect" button

Product information of the connected J1708 simulator device will display (Product ID, Firmware Version, and Serial Number), as shown in Figure 3-2.

Note: The control panel step 1 can also be used to display the product information for non-plus edition of Au J1708/J1587 Simulator though the rest of the function is not available.



Figure 3 - 2 J1708 simulator remote terminal control panel step 1

The function of step 1 control items is summarized in Table 3 -1.

Table 3-1 Function summary of step 1 control items

·					
Items	Function				
Port	Serial port can be selected from drop down list (COM1 to COM30)				
Connect	Click "Connect" button to connect Au J1708 Simulator with selected PC serial port.				
Disconnect	Click "Disconnect" button to release the selected PC serial port.				
Exit	Click "Exit" button to close the J1708 Simulator Remote Terminal program				
Product ID  Display the current edition of J1708/J1587 Simulator that's hooked up with the set (J1708 Simulator Engine Premium Plus Edition is demonstrated in Figure 3-2)					
Simulator Version Display the current firmware version of J1708 Simulator that's hooked up with the serion of J1708 Simulator demonstrated in Figure 3-2 is 0.6A)					
Product Serial Number	Display the serial number of J1708 Simulator that's hooked up with the serial port. (The serial number of J1708 Simulator demonstrated in Figure 3-2 is 99999)				

### 3.2. Step 2: Remote Control Au J1708 Simulator

Remote control includes a scale bar, 3 check boxes (**Dynamic, Quiet, Warning**), and 3 push buttons (**Menu, Down**, **Up**), as shown in Figure 3-3. These tools can be used to remote control the output/simulated signals of Au J1708/J1587 Simulator **Plus** edition from a PC. **Note**: The "**Warning**" Check box and the "**Menu**" push button are not applicable in Value Package edition(s) and Engine Basic edition(s).



Figure 3 - 3 PC remote terminal control panel step 2

The **scale bar** represents the control step values from 0 to 100. The sliding action can be made by 4 methods: keyboard, mouse, Down/Up push button from remote terminal, or the Down/Up push button on the device. These functions are summarized in Table 3-2

Table 3-2 Control methods for scale bar

	Action	Function			
Mouse	Left click	Left click bring the slide to the desire location.			
iviouse	Drag	Click and hold left button drag the slide to desire location			
	▲ or ►	Increase the scale range in 1 interval			
Keyboard	▼ or ◀	Decrease the scale range in 1 interval			
Reyboard	pg up	Increase the scale range in 10 interval			
	pg dn	Decrease the scale range in 10 interval			
Remote terminal /	"Down" button	Decrease the scale range in 1 interval			
Device	"Up" button	Increase the scale range in 1 interval			

Note: Warning and Menu functions are not available for Au J1708 Simulator Value Package or Engine Basic editions.



The functions of the other 2 push buttons and 2 check boxes are listed in Table 3-3.

Table 3-3 Functions for push buttons and check boxes in step 2 (Remote Terminal)

Tool		Function		
Push Button	Down	Decrease the control step value in 1		
r usii bullon	Up	Increase the control step value in 1		
Check box	Dynamic	Switch between dynamic mode / static mode		
CHECK DOX	Quiet	Turn on/off buzzer		

# 3.3. Display Panel - Engine Parameters for Value Package Plus Edition

Value package edition of Au J1708 Simulator support 6 engine parameters:

- Engine speed (PID 190)
- Engine oil pressure (PID 100)
- Engine coolant temperature (PID 110)
- Percent engine load (PID 92)
- Fuel rate (Instantaneous) (PID 183)
- Total engine hour (On Request) (PID247)

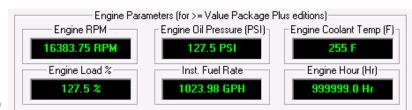


Figure 3 – 4 Display Panel for 6 Engine Basic Parameters

The supported 6 simulated parameters at each control step are listed in table 3-4.

Table 3-4 J1708 Simulation results vs. Control Step Values

Step	Engine Speed (RPM)	Engine Oil Pressure (PSI)	Engine Coolant Temperature (F)	Engine Load Percentage (%)	Instant Fuel Rate (GPH)	Engine Hour (Hr)
0	0.00	0.00	0	0.0	0.00	0.0
1	100.00	1.00	2	1.0	0.75	12.5
2	200.00	2.50	5	2.5	1.50	25.0
3	300.00	3.50	7	3.5	2.25	37.5
4	400.00	5.00	10	5.0	3.00	50.0
5	500.00	6.00	12	6.0	3.75	62.5
6	600.00	7.50	15	7.5	4.50	75.0
7	700.00	8.50	17	8.5	5.25	87.5
8	800.00	10.00	20	10.0	6.00	100.0
9	900.00	11.01	22	11.0	6.75	112.5
10	1000.00	12.51	25	12.5	7.50	125.0
11	1100.00	14.01	28	14.0	8.25	137.5
12	1200.00	15.01	30	15.0	9.00	150.0
13	1300.00	16.51	33	16.5	9.75	162.5
14	1400.00	17.51	35	17.5	10.50	175.0
15	1500.00	19.01	38	19.0	11.25	187.5
16	1600.00	20.01	40	20.0	12.00	200.0
17	1700.00	21.51	43	21.5	12.75	212.5
18	1800.00	22.51	45	22.5	13.50	225.0
19	1900.00	24.01	48	24.0	14.25	237.5
20	2000.00	25.51	51	25.5	15.00	250.0
21	2100.00	26.51	53	26.5	15.75	262.5
22	2200.00	28.01	56	28.0	16.50	275.0
23	2300.00	29.01	58	29.0	17.25	287.5
24	2400.00	30.52	61	30.5	18.00	300.0
25	2500.00	31.52	63	31.5	18.75	312.5



	Speed (RPM)	Engine Oil Pressure (PSI)	Engine Coolant Temp (F)	Engine Load Percentage (%)	Instant Fuel Rate (GPH)	Engine Hour (Hr)
26	2600.00	33.02	66	33.0	19.50	325.0
27	2700.00	34.02	68	34.0	20.25	337.5
28	2800.00	35.52	71	35.5	21.00	350.0
29	2900.00	36.52	73	36.5	21.75	362.5
30	3000.00	38.02	76	38.0	22.50	375.0
31	3100.00	39.52	79	39.5	23.25	387.5
32	3200.00	40.52	81	40.5	24.00	400.0
33	3300.00	42.02	84	42.0	24.75	412.5
34	3400.00	43.02	86	43.0	25.50	425.0
35	3500.00	44.52	89	44.5	26.25	437.5
36	3600.00	45.52	91	45.5	27.00	450.0
37	3700.00	47.02	94	47.0	27.75	462.5
38	3800.00	48.02	96	48.0	28.50	475.0
39	3900.00	49.52	99	49.5	29.25	487.5
40	4000.00	51.03	102	51.0	30.00	500.0
41	4100.00	52.03	104	52.0	30.75	512.5
42	4200.00	53.53	107	53.5	31.50	525.0
43	4300.00	54.53	109	54.5	32.25	537.5
44	4400.00	56.03	112	56.0	33.00	550.0
45	4500.00	57.03	114	57.0	33.75	562.5
46	4600.00	58.53	117	58.5	34.50	575.0
47	4700.00	59.53	119	59.5	35.25	587.5
48	4800.00	61.03	122	61.0	36.00	600.0
49	4900.00	62.03	124	62.0	36.75	612.5
50	5000.00	63.53	127	63.5	37.50	625.0
51	5100.00	65.03	130	65.0	38.25	637.5
52	5200.00	66.03	132	66.0	39.00	650.0
53	5300.00	67.53	135	67.5	39.75	662.5
54	5400.00	68.53	137	68.5	40.50	675.0
55	5500.00	70.04	140	70.0	41.25	687.5
56	5600.00	71.04	142	71.0	42.00	700.0
57	5700.00	72.54	145	72.5	42.75	712.5
58	5800.00	73.54	147	73.5	43.50	725.0
59	5900.00	75.04	150	75.0	44.25	737.5
60	6000.00	76.54	153	76.5	45.00	750.0
61	6100.00	77.54	155	77.5	45.75	762.5
62	6200.00	79.04	158	79.0	46.50	775.0
63	6300.00	80.04	160	80.0	47.25	787.5
64	6400.00	81.54	163	81.5	48.00	800.0
65	6500.00	82.54	165	82.5	48.75	812.5
66	6600.00	84.04	168	84.0	49.50	825.0
67	6700.00	85.04	170	85.0	50.25	837.5
68	6800.00	86.54	173	86.5	51.00	850.0
69 70	6900.00 7000.00	87.54 89.04	175 178	87.5	51.75	862.5 875.0
71	7100.00		181	89.0 90.5	52.50 53.25	875.0 887.5
71	7100.00	90.55 91.55	183	90.5	53.25	900.0
73	7300.00	93.05	186	93.0	54.75	912.5



Step	Engine Speed (RPM)	Engine Oil Pressure (PSI)	Engine Coolant Temp (F)	Engine Load Percentage (%)	Instant Fuel Rate (GPH)	Engine Hour (Hr)
74	7400.00	94.05	188	94.0	55.50	925.0
75	7500.00	95.55	191	95.5	56.25	937.5
76	7600.00	96.55	193	96.5	57.00	950.0
77	7700.00	98.05	196	98.0	57.75	962.5
78	7800.00	99.05	198	99.0	58.50	975.0
79	7900.00	100.55	201	100.5	59.25	987.5
80	8000.00	102.05	204	102.0	60.00	1000.0
81	8419.00	103.05	206	103.0	108.19	50950.0
82	8838.25	104.55	209	104.5	156.39	100899.9
83	9257.50	105.55	211	105.5	204.59	150849.9
84	9676.75	107.05	214	107.0	252.80	200799.8
85	10095.75	108.05	216	108.0	300.98	250749.8
86	10515.00	109.55	219	109.5	349.19	300699.7
87	10934.25	110.56	221	110.5	397.39	350649.7
88	11353.50	112.06	224	112.0	445.59	400599.6
89	11772.50	113.06	226	113.0	493.78	450549.6
90	12191.75	114.56	229	114.5	541.98	500499.5
91	12611.00	116.06	232	116.0	590.19	550449.5
92	13030.25	117.06	234	117.0	638.39	600399.4
93	13449.25	118.56	237	118.5	686.58	650349.4
94	13868.50	119.56	239	119.5	734.78	700299.3
95	14287.75	121.06	242	121.0	782.98	750249.3
96	14707.00	122.06	244	122.0	831.19	800199.2
97	15126.00	123.56	247	123.5	879.38	850149.2
98	15545.25	124.56	249	124.5	927.58	900099.1
99	15964.50	126.06	252	126.0	975.78	950049.1
100	16383.75	127.56	255	127.5	1023.98	999999.0

# 3.4. Display Panel - Engine Parameters for Engine Basic Plus Edition

Engine Basic edition of Au J1708 Simulator supports 20 engine parameters:

#### 6 value package parameters

# 14 engine basic parameters:

- Road Speed (MPH) (PID: 84)
- Instantaneous Fuel Economy (PID: 184)
- Battery Potential (Voltage), Switched (PID: 158);
- Battery Potential (Voltage) (PID: 168)
- Intake Manifold Temperature (PID: 105)
- Percent Accelerator Pedal Position (PID: 91)
- Parking Brake Switch Status (PID: 70)
- Boost Pressure (PID: 102)
- Fuel Level (PID: 96)
- Second Fuel Level (Right Side) (PID: 38)
- Cruise Control Status (PID: 85)
- Trip Distance (PID: 244)
- Total Vehicle Distance (PID: 245)
- Power Takeoff Status (PID: 89)




Figure 3 – 5 14 Engine Parameters for Engine Basic Edition



Cruise control status vs. control step is summarized in table 3 - 5.

Table 3 - 5 Cruise control status (PID 85) vs. control step

Step	Cruise control status (PID 85)	Bit 8: cruise mode	Bit 7: clutch switch	Bit 6: brake switch	Bit 5: accelerate switch	Bit 4: resume switch	Bit 3: coast switch	Bit 2: set switch	Bit 1: cruise control switch	Cruise Control Status (PID: 85)
0 - 39	00000000	0	0	0	0	0	0	0	0	Cruise mode is not ACTIVE, all switches are OFF
40	00000001	0	0	0	0	0	0	0	1	Cruise control switch is ON
41	00000011	0	0	0	0	0	0	1	1	Cruise control switch is ON; set switch is ON
42	00000101	0	0	0	0	0	1	0	1	Cruise control switch is ON; coast switch is ON
43	00001001	0	0	0	0	1	0	0	1	Cruise control switch is ON; resume switch is ON
44	00010001	0	0	0	1	0	0	0	1	Cruise control switch is ON; accelerate switch is ON
45	00100001	0	0	1	0	0	0	0	1	Cruise control switch is ON; brake switch is ON
46	01000001	0	1	0	0	0	0	0	1	Cruise control switch is ON; clutch switch is ON
47-99	10000001	1	0	0	0	0	0	0	1	Cruise control switch is ON; cruise mode is active
100	11111111	1	1	1	1	1	1	1	1	Cruise mode is ACTIVE, all switches are ON

Power takeoff status vs. control step is summarized in table 3 - 6.

Table 3 - 6 Power takeoff status (PID 89) vs. Control Step

Step	Power takeoff status (PID 89)	Bit 8 - PTO Mode	Bit - clutch switch	Bit 6 - brake switch	Bit 5 - accelerate switch	Bit 4 - resume switch	Bit 3 - coast switch	Bit 2 - set switch	Bit 1 - PTO control switch	Power takeoff status (PID: 89)
0 - 9	0B00000000	0	0	0	0	0	0	0	0	All bits are off/inactive
10	0B00000001	0	0	0	0	0	0	0	1	PTO control switch is ON
11 - 20	0B10000001	1	0	0	0	0	0	0	1	PTO is active, PTO control switch is ON
21 - 39	0B00000000	0	0	0	0	0	0	0	0	All bits are off/inactive
40	0B00000010	0	0	0	0	0	0	1	0	Set switch is ON
41	0B00000110	0	0	0	0	0	1	1	0	Set switch and Coast switch is ON
42	0B00001010	0	0	0	0	1	0	1	0	Set switch and Resume switch is ON
43	0B00010010	0	0	0	1	0	0	1	0	Set switch and Accelerate switch is ON
44	0B00100010	0	0	1	0	0	0	1	0	Set switch and Brake switch is ON
45	0B01000010	0	1	0	0	0	0	1	0	Set switch and Clutch switch is ON
46 - 100	0B00000010	0	0	0	0	0	0	1	0	Set switch is ON



Parking brake switch status vs. control step is summarized in table 3 - 7.

Table 3-7 Parking brake switch status (PID 70) vs. Control Step Values

Control Step	Parking brake switch status (PID: 70)					
0 - 8	active					
9 – 100	Inactive					

The rest of 11 simulated parameters at each control step are listed in table 3-8.

Table 3-8 Engine Basic Edition J1708 Simulation results vs. Control Step Values

Part	DID		404	Ĭ					oc.			245
0         0.0         0.00         0.0         0.00%         0.00%         0.00%         0.00%         0.0         0.0           1         1.0         2.559         0.4         0.5         2         0.80%         0.250         1.00%         0.50%         21.5         11.5         12.5           2         2.2         2.5117         0.8         0.9         5         2.00%         0.625         2.50%         2.00%         24.0         25.0           3         3.5         7.680         1.2         1.3         7         2.80%         0.875         3.50%         3.00%         36.5         37.5           4         5.0         10.238         1.6         1.7         10         4.00%         1.250         5.00%         4.50%         49.0         50.0           5         6.0         12.797         2.0         2.1         12         4.80%         1.500         6.00%         5.50%         49.0         50.0         7.7         8.5         17.918         2.8         2.9         17         6.80%         2.125         8.50%         8.00%         86.5         87.5           8         10.0         20.477         3.2         3.3	Step	Road Speed &	Inst. Fuel Economy (MPG)	Battery- 54 witched (V)	Battery 59 cotential (V)	Intake Manifold G0 Temp. (F)	Accelerator 6	Boost Pressure © (PSI)	%) Jevel ler	2nd Fuel & Eevel (%)	rip Distance 75 (Mile)	otal Vehicle Distance CMIIE)
1         1.0         2.559         0.4         0.5         2         0.80%         0.250         1.00%         0.50%         11.5         12.5           2         2.5         5.117         0.8         0.9         5         2.00%         0.625         2.50%         2.00%         24.0         25.0           3         3.5         7.680         1.2         1.3         7         2.80%         0.875         3.50%         3.00%         36.5         37.5           4         5.0         10.238         1.6         1.7         10         4.00%         1.500         6.00%         4.90         50.0           5         6.0         12.797         2.0         2.1         12         4.80%         1.500         6.00%         5.50%         61.5         62.5           6         7.5         15.359         2.4         2.5         15         6.00%         1.875         7.50%         7.00%         74.0         75.0         76.0         7.00         74.0         75.0         75.0         7.00%         74.0         75.0         75.0         75.0         74.0         74.0         75.0         75.0         74.0         74.0         74.0         74.0							_	0.000	_	0.000/	-	
2         2.5         5.117         0.8         0.9         5         2.00%         0.625         2.50%         2.00%         24.0         25.0           3         3.5         7.860         1.2         1.3         7         2.80%         0.875         3.50%         3.00%         36.5         37.5           4         5.0         10.238         1.6         1.7         10         4.00%         1.250         5.00%         4.50%         49.0         50.0           5         6.0         12.797         2.0         2.1         12         4.80%         1.500         6.00%         5.50%         61.5         62.5           6         7.5         15.339         2.4         2.5         15         6.00%         1.875         7.50%         7.00%         74.0         75.0           7         8.5         17.918         2.8         2.9         17         6.80%         2.125         8.50%         8.00%         36.5         87.5           8         10.0         20.477         3.2         3.3         20         8.00%         2.250         10.00%         9.90         10.0           99         11.0         23.039         3.6												
3         3.5         7.680         1.2         1.3         7         2.80%         0.875         3.50%         3.00%         36.5         37.5           4         5.0         10.238         1.6         1.7         10         4.00%         1.250         5.00%         4.50%         49.0         50.0           5         6.0         12.797         2.0         2.1         12         4.80%         1.500         6.00%         5.50%         61.5         62.5           6         7.5         15.359         2.4         2.5         15         6.00%         1.875         7.50%         7.00%         74.0         75.0           7         8.5         17.918         2.8         2.9         17         6.80%         2.125         8.50%         8.00%         86.5         87.5           8         10.0         20.477         3.2         3.3         20         8.00%         2.500         10.00%         9.90         100.0           9         11.0         23.039         3.6         3.7         22         8.80%         2.750         11.00%         10.00         124.0         125.0           10         12.5         25.598         4.0												
4         5.0         10.238         1.6         1.7         10         4.00%         1.250         5.00%         4.50%         49.0         50.0           5         6.0         12.797         2.0         2.1         12         4.80%         1.500         6.00%         5.50%         61.5         62.5           6         7.5         15.359         2.4         2.5         15         6.00%         1.875         7.50%         7.00%         74.0         75.0           7         8.5         17.918         2.8         2.9         17         6.80%         2.125         8.50%         8.00%         86.5         87.5           8         10.0         20.477         3.2         3.3         20         8.00%         2.500         10.00%         9.50%         99.0         100.0           9         11.0         23.039         3.6         3.7         22         8.80%         2.2760         11.00%         10.50%         1.1         112.5           10         12.5         25.598         4.0         4.1         25         10.00%         3.750         11.00%         13.50%         142.0         124.0         125.0         11.1         112.5												
5         6.0         12.797         2.0         2.1         12         4.80%         1.500         6.00%         5.50%         61.5         62.5           6         7.5         15.359         2.4         2.5         15         6.00%         1.875         7.50%         7.00%         74.0         75.0           7         8.5         17.918         2.8         2.9         17         6.80%         2.125         8.50%         8.00%         86.5         87.5           8         10.0         20.477         3.2         3.3         20         8.00%         2.500         10.00%         9.50%         99.0         100.0           9         11.0         23.039         3.6         3.7         22         8.80%         2.750         11.00%         10.50%         11.1         112.5           10         12.5         25.5588         4.0         4.1         25         10.00%         3.126         12.50%         12.00%         12.00         12.00%         13.65         13.75         12         15.0         30.719         4.8         4.9         30         12.00%         3.750         15.00%         14.50%         14.50%         14.50%         14.50% <td< td=""><td></td><td></td><td></td><td></td><td></td><td></td><td></td><td></td><td></td><td></td><td></td><td></td></td<>												
6         7.5         15.359         2.4         2.5         15         6.00%         1.875         7.50%         7.00%         74.0         75.0           7         8.5         17.918         2.8         2.9         17         6.80%         2.125         8.50%         8.00%         86.5         87.5           8         10.0         20.477         3.2         3.3         20         8.00%         2.500         10.00%         9.50%         99.0         100.0           9         11.0         23.039         3.6         3.7         22         8.80%         2.750         11.00%         10.50%         1.1         112.5           10         12.5         25.598         4.0         4.1         25         10.00%         3.125         12.00%         12.40         125.0           11         14.0         28.156         4.4         4.5         28         11.20%         3.500         14.00%         13.6.5         137.5           12         15.0         30.719         4.8         4.9         30         12.00%         3.750         15.00%         14.50%         149.0         150.0           13         16.5         33.277         5.2												
7         8.5         17,918         2.8         2.9         17         6.80%         2.125         8.50%         8.00%         86.5         87.5           8         10.0         20.477         3.2         3.3         20         8.00%         2.500         10.00%         9.50%         99.0         100.0           9         11.0         23.039         3.6         3.7         22         8.80%         2.750         11.00%         10.50%         11.1         112.5           10         12.5         25.598         4.0         4.1         25         10.00%         3.125         12.50%         12.00%         124.0         125.0           11         14.0         28.156         4.4         4.5         28         11.20%         3.500         14.00%         13.6.5         137.5           12         15.0         30.719         4.8         4.9         30         12.00%         3.750         15.00%         14.50%         149.0         150.0           13         16.5         33.277         5.2         5.3         33         13.20%         4.125         16.00%         17.00         17.40         175.0           15         19.8         38.												
8         10.0         20.477         3.2         3.3         20         8.00%         2.500         10.00%         9.50%         99.0         100.0           9         11.0         23.039         3.6         3.7         22         8.80%         2.750         11.00%         10.50%         1.1         112.5           10         12.5         25.598         4.0         4.1         25         10.00%         3.125         12.50%         12.00%         13.50%         143.0         126.5         12.50         13.50%         136.5         137.5         12.50         11.1         14.0         28.156         4.4         4.5         28         11.20%         3.500         14.00%         13.50%         145.0         136.5         137.5         12.50         13.00%         14.50%         149.0         150.0         150.0         150.0         150.0         150.0         150.0         150.0         150.0         150.0         150.0         149.0         150.0         150.0         150.0         150.0         150.0         150.0         150.0         150.0         150.0         150.0         150.0         150.0         150.0         150.0         150.0         150.0         150.0         150.0												
9         11.0         23.039         3.6         3.7         22         8.80%         2.750         11.00%         10.50%         1.1         112.5           10         12.5         25.598         4.0         4.1         25         10.00%         3.125         12.50%         12.00%         124.0         125.0           11         14.0         28.156         4.4         4.5         28         11.20%         3.500         14.00%         13.50%         136.5         137.5           12         15.0         30.719         4.8         4.9         30         12.00%         3.750         15.00%         14.50%         149.0         150.0           13         16.5         33.277         5.2         5.3         33         13.20%         4.125         16.00%         16.00%         161.5         162.5           14         17.5         35.836         5.6         5.7         35         14.00%         4.375         17.50%         17.00%         174.0         175.0           15         19.8         38.398         6.0         6.1         38         15.20%         4.750         19.00%         186.5         187.5           16         20.0												
10         12.5         25.598         4.0         4.1         25         10.00%         3.125         12.50%         12.00%         124.0         125.0           11         14.0         28.156         4.4         4.5         28         11.20%         3.500         14.00%         13.50%         136.5         137.5           12         15.0         30.719         4.8         4.9         30         12.00%         3.750         15.00%         14.50%         149.0         150.0           13         16.5         33.277         5.2         5.3         33         13.20%         4.125         16.50%         16.00%         161.5         162.5           14         17.5         35.836         5.6         5.7         35         14.00%         4.375         17.50%         17.00%         174.0         175.0           15         19.8         38.388         6.0         6.1         38         15.20%         4.750         19.00%         18.50%         186.5         187.5           16         20.0         40.957         6.4         6.5         40         16.00%         5.000         20.00%         19.50%         19.0         20.0           17												
11         14.0         28.156         4.4         4.5         28         11.20%         3.500         14.00%         13.50%         136.5         137.5           12         15.0         30.719         4.8         4.9         30         12.00%         3.750         15.00%         14.50%         149.0         150.0           13         16.5         33.277         5.2         5.3         33         13.20%         4.125         16.50%         16.00%         161.5         162.5           14         17.5         35.836         5.6         5.7         35         14.00%         4.375         17.50%         17.00%         174.0         175.0           15         19.8         38.398         6.0         6.1         38         15.20%         4.750         19.00%         18.50%         186.5         187.5           16         20.0         40.957         6.4         6.5         40         16.00%         5.000         20.00%         19.50%         199.0         200.0           17         21.5         43.516         6.8         6.9         43         17.20%         5.375         21.50%         21.00%         221.0         221.5         22.50         44.												
12         15.0         30.719         4.8         4.9         30         12.00%         3.750         15.00%         14.50%         149.0         150.0           13         16.5         33.277         5.2         5.3         33         13.20%         4.125         16.50%         16.00%         161.5         162.5           14         17.5         35.836         5.6         5.7         35         14.00%         4.375         17.50%         17.00%         174.0         175.0           15         19.8         38.398         6.0         6.1         38         15.20%         4.750         19.00%         18.50%         186.5         187.5           16         20.0         40.957         6.4         6.5         40         16.00%         5.000         20.00%         199.0         200.0           17         21.5         43.516         6.8         6.9         43         17.20%         5.575         21.50%         21.00%         211.5         212.5           18         22.5         46.078         7.2         7.3         45         18.00%         5.625         22.50%         22.00%         224.0         225.0           19         24.0												
13         16.5         33.277         5.2         5.3         33         13.20%         4.125         16.50%         16.00%         161.5         162.5           14         17.5         35.836         5.6         5.7         35         14.00%         4.375         17.50%         17.00%         174.0         175.0           15         19.8         38.398         6.0         6.1         38         15.20%         4.750         19.00%         18.50%         186.5         187.5           16         20.0         40.957         6.4         6.5         40         16.00%         5.000         20.00%         19.50%         199.0         200.0           17         21.5         43.516         6.8         6.9         43         17.20%         5.375         21.50%         21.00%         211.5         212.5           18         22.5         46.078         7.2         7.3         45         18.00%         5.625         22.50%         22.00%         224.0         224.0         225.0           19         24.0         48.637         7.6         7.7         48         19.20%         6.000         24.00%         235.0         236.5         237.5         22.0												
14         17.5         35.836         5.6         5.7         35         14.00%         4.375         17.50%         17.00%         174.0         175.0           15         19.8         38.398         6.0         6.1         38         15.20%         4.750         19.00%         18.50%         186.5         187.5           16         20.0         40.957         6.4         6.5         40         16.00%         5.000         20.00%         19.50%         199.0         200.0           17         21.5         43.516         6.8         6.9         43         17.20%         5.375         21.50%         21.00%         211.5         212.5           18         22.5         46.078         7.2         7.3         45         18.00%         5.625         22.50%         22.00%         224.0         225.0           19         24.0         48.637         7.6         7.7         48         19.20%         6.000         24.00%         23.50%         236.5         237.5           20         25.5         51.199         8.0         8.1         51         20.40%         6.375         25.50%         26.00%         249.0         250.0           21												
15         19.8         38.398         6.0         6.1         38         15.20%         4.750         19.00%         18.50%         186.5         187.5           16         20.0         40.957         6.4         6.5         40         16.00%         5.000         20.00%         19.50%         199.0         200.0           17         21.5         43.516         6.8         6.9         43         17.20%         5.375         21.50%         21.00%         211.5         212.5           18         22.5         46.078         7.2         7.3         45         18.00%         5.625         22.50%         22.00%         224.0         225.0           19         24.0         48.637         7.6         7.7         48         19.20%         6.000         24.00%         23.50%         236.5         237.5           20         25.5         51.199         8.0         8.1         51         20.40%         6.375         25.50%         25.00%         249.0         250.0           21         26.5         53.758         8.4         8.5         53         21.20%         6.625         26.50%         26.00%         261.5         262.5           22												
16         20.0         40.957         6.4         6.5         40         16.00%         5.000         20.00%         19.50%         199.0         200.0           17         21.5         43.516         6.8         6.9         43         17.20%         5.375         21.50%         21.00%         211.5         212.5           18         22.5         46.078         7.2         7.3         45         18.00%         5.625         22.50%         22.00%         224.0         225.0           19         24.0         48.637         7.6         7.7         48         19.20%         6.000         24.00%         23.50%         236.5         237.5           20         25.5         51.199         8.0         8.1         51         20.40%         6.375         25.50%         25.00%         249.0         250.0           21         26.5         53.758         8.4         8.5         53         21.20%         6.625         26.50%         26.00%         261.5         262.5           22         28.0         56.316         8.8         8.9         56         22.40%         7.000         28.00%         27.50%         274.5         275.0           23												
17         21.5         43.516         6.8         6.9         43         17.20%         5.375         21.50%         21.00%         211.5         212.5           18         22.5         46.078         7.2         7.3         45         18.00%         5.625         22.50%         22.00%         224.0         225.0           19         24.0         48.637         7.6         7.7         48         19.20%         6.000         24.00%         23.50%         236.5         237.5           20         25.5         51.199         8.0         8.1         51         20.40%         6.375         25.50%         25.00%         249.0         250.0           21         26.5         53.758         8.4         8.5         53         21.20%         6.625         26.50%         26.00%         261.5         262.5           22         28.0         56.316         8.8         8.9         56         22.40%         7.000         28.00%         274.5         275.0           23         29.0         58.879         9.2         9.3         58         23.20%         7.250         29.00%         28.50%         286.5         287.5           24         30.5												
18         22.5         46.078         7.2         7.3         45         18.00%         5.625         22.50%         22.00%         224.0         225.0           19         24.0         48.637         7.6         7.7         48         19.20%         6.000         24.00%         23.50%         236.5         237.5           20         25.5         51.199         8.0         8.1         51         20.40%         6.375         25.50%         25.00%         249.0         250.0           21         26.5         53.758         8.4         8.5         53         21.20%         6.625         26.50%         26.00%         261.5         262.5           22         28.0         56.316         8.8         8.9         56         22.40%         7.000         28.00%         27.50%         274.5         275.0           23         29.0         58.879         9.2         9.3         58         23.20%         7.250         29.00%         28.50%         286.5         287.5           24         30.5         61.438         9.6         9.7         61         24.40%         7.625         30.50%         30.00%         299.0         300.0           25												
19         24.0         48.637         7.6         7.7         48         19.20%         6.000         24.00%         23.50%         236.5         237.5           20         25.5         51.199         8.0         8.1         51         20.40%         6.375         25.50%         25.00%         249.0         250.0           21         26.5         53.758         8.4         8.5         53         21.20%         6.625         26.50%         26.00%         261.5         262.5           22         28.0         56.316         8.8         8.9         56         22.40%         7.000         28.00%         27.50%         274.5         275.0           23         29.0         58.879         9.2         9.3         58         23.20%         7.250         29.00%         28.50%         286.5         287.5           24         30.5         61.438         9.6         9.7         61         24.40%         7.625         30.50%         30.00%         299.0         300.0           25         31.5         63.996         10.0         10.1         63         25.20%         7.875         31.50%         31.00%         311.5         312.5           26 <td></td>												
20         25.5         51.199         8.0         8.1         51         20.40%         6.375         25.50%         25.00%         249.0         250.0           21         26.5         53.758         8.4         8.5         53         21.20%         6.625         26.50%         26.00%         261.5         262.5           22         28.0         56.316         8.8         8.9         56         22.40%         7.000         28.00%         27.50%         274.5         275.0           23         29.0         58.879         9.2         9.3         58         23.20%         7.250         29.00%         28.50%         286.5         287.5           24         30.5         61.438         9.6         9.7         61         24.40%         7.625         30.50%         30.00%         299.0         300.0           25         31.5         63.996         10.0         10.1         63         25.20%         7.875         31.50%         31.00%         311.5         312.5           26         33.0         66.559         10.4         10.5         66         26.40%         8.250         33.00%         32.50%         324.0         325.0           27<												
21         26.5         53.758         8.4         8.5         53         21.20%         6.625         26.50%         26.00%         261.5         262.5           22         28.0         56.316         8.8         8.9         56         22.40%         7.000         28.00%         27.50%         274.5         275.0           23         29.0         58.879         9.2         9.3         58         23.20%         7.250         29.00%         28.50%         286.5         287.5           24         30.5         61.438         9.6         9.7         61         24.40%         7.625         30.50%         30.00%         299.0         300.0           25         31.5         63.996         10.0         10.1         63         25.20%         7.875         31.50%         31.00%         311.5         312.5           26         33.0         66.559         10.4         10.5         66         26.40%         8.250         33.00%         32.50%         324.0         325.0           27         34.0         69.117         10.8         10.9         68         27.20%         8.500         34.00%         33.50%         336.5         337.5           2												
22         28.0         56.316         8.8         8.9         56         22.40%         7.000         28.00%         27.50%         274.5         275.0           23         29.0         58.879         9.2         9.3         58         23.20%         7.250         29.00%         28.50%         286.5         287.5           24         30.5         61.438         9.6         9.7         61         24.40%         7.625         30.50%         30.00%         299.0         300.0           25         31.5         63.996         10.0         10.1         63         25.20%         7.875         31.50%         31.00%         311.5         312.5           26         33.0         66.559         10.4         10.5         66         26.40%         8.250         33.00%         32.50%         324.0         325.0           27         34.0         69.117         10.8         10.9         68         27.20%         8.500         34.00%         33.50%         336.5         337.5           28         35.5         71.676         11.2         11.3         71         28.40%         8.875         35.50%         35.00%         349.0         350.0 <td< td=""><td></td><td></td><td></td><td></td><td></td><td></td><td></td><td></td><td></td><td></td><td></td><td></td></td<>												
23         29.0         58.879         9.2         9.3         58         23.20%         7.250         29.00%         28.50%         286.5         287.5           24         30.5         61.438         9.6         9.7         61         24.40%         7.625         30.50%         30.00%         299.0         300.0           25         31.5         63.996         10.0         10.1         63         25.20%         7.875         31.50%         31.00%         311.5         312.5           26         33.0         66.559         10.4         10.5         66         26.40%         8.250         33.00%         32.50%         324.0         325.0           27         34.0         69.117         10.8         10.9         68         27.20%         8.500         34.00%         33.50%         336.5         337.5           28         35.5         71.676         11.2         11.3         71         28.40%         8.875         35.50%         35.00%         349.0         350.0           29         36.5         74.238         11.6         11.7         73         29.20%         9.125         36.50%         36.00%         361.5         362.5           <												
24       30.5       61.438       9.6       9.7       61       24.40%       7.625       30.50%       30.00%       299.0       300.0         25       31.5       63.996       10.0       10.1       63       25.20%       7.875       31.50%       31.00%       311.5       312.5         26       33.0       66.559       10.4       10.5       66       26.40%       8.250       33.00%       32.50%       324.0       325.0         27       34.0       69.117       10.8       10.9       68       27.20%       8.500       34.00%       33.50%       336.5       337.5         28       35.5       71.676       11.2       11.3       71       28.40%       8.875       35.50%       35.00%       349.0       350.0         29       36.5       74.238       11.6       11.7       73       29.20%       9.125       36.50%       36.00%       361.5       362.5         30       38.0       76.797       12.0       12.1       76       30.40%       9.500       38.00%       37.50%       374.0       375.0         31       39.5       79.355       12.4       12.5       79       31.60%       9.875												
25         31.5         63.996         10.0         10.1         63         25.20%         7.875         31.50%         31.00%         311.5         312.5           26         33.0         66.559         10.4         10.5         66         26.40%         8.250         33.00%         32.50%         324.0         325.0           27         34.0         69.117         10.8         10.9         68         27.20%         8.500         34.00%         33.50%         336.5         337.5           28         35.5         71.676         11.2         11.3         71         28.40%         8.875         35.50%         35.00%         349.0         350.0           29         36.5         74.238         11.6         11.7         73         29.20%         9.125         36.50%         36.00%         361.5         362.5           30         38.0         76.797         12.0         12.1         76         30.40%         9.500         38.00%         37.50%         374.0         375.0           31         39.5         79.355         12.4         12.5         79         31.60%         9.875         39.50%         39.00%         386.5         387.5												
26         33.0         66.559         10.4         10.5         66         26.40%         8.250         33.00%         32.50%         324.0         325.0           27         34.0         69.117         10.8         10.9         68         27.20%         8.500         34.00%         33.50%         336.5         337.5           28         35.5         71.676         11.2         11.3         71         28.40%         8.875         35.50%         35.00%         349.0         350.0           29         36.5         74.238         11.6         11.7         73         29.20%         9.125         36.50%         36.00%         361.5         362.5           30         38.0         76.797         12.0         12.1         76         30.40%         9.500         38.00%         37.50%         374.0         375.0           31         39.5         79.355         12.4         12.5         79         31.60%         9.875         39.50%         39.00%         386.5         387.5           32         40.5         81.918         12.8         12.9         81         32.40%         10.125         40.50%         40.00%         399.0         400.0												
27         34.0         69.117         10.8         10.9         68         27.20%         8.500         34.00%         33.50%         336.5         337.5           28         35.5         71.676         11.2         11.3         71         28.40%         8.875         35.50%         35.00%         349.0         350.0           29         36.5         74.238         11.6         11.7         73         29.20%         9.125         36.50%         36.00%         361.5         362.5           30         38.0         76.797         12.0         12.1         76         30.40%         9.500         38.00%         37.50%         374.0         375.0           31         39.5         79.355         12.4         12.5         79         31.60%         9.875         39.50%         39.00%         386.5         387.5           32         40.5         81.918         12.8         12.9         81         32.40%         10.125         40.50%         40.00%         399.0         400.0           33         42.0         84.477         13.2         13.3         84         33.60%         10.500         42.00%         41.50%         411.5         412.5												
28     35.5     71.676     11.2     11.3     71     28.40%     8.875     35.50%     35.00%     349.0     350.0       29     36.5     74.238     11.6     11.7     73     29.20%     9.125     36.50%     36.00%     361.5     362.5       30     38.0     76.797     12.0     12.1     76     30.40%     9.500     38.00%     37.50%     374.0     375.0       31     39.5     79.355     12.4     12.5     79     31.60%     9.875     39.50%     39.00%     386.5     387.5       32     40.5     81.918     12.8     12.9     81     32.40%     10.125     40.50%     40.00%     399.0     400.0       33     42.0     84.477     13.2     13.3     84     33.60%     10.500     42.00%     41.50%     411.5     412.5       34     43.0     87.035     13.6     13.7     86     34.40%     10.750     43.00%     42.50%     424.0     425.0												
29       36.5       74.238       11.6       11.7       73       29.20%       9.125       36.50%       36.00%       361.5       362.5         30       38.0       76.797       12.0       12.1       76       30.40%       9.500       38.00%       37.50%       374.0       375.0         31       39.5       79.355       12.4       12.5       79       31.60%       9.875       39.50%       39.00%       386.5       387.5         32       40.5       81.918       12.8       12.9       81       32.40%       10.125       40.50%       40.00%       399.0       400.0         33       42.0       84.477       13.2       13.3       84       33.60%       10.500       42.00%       41.50%       411.5       412.5         34       43.0       87.035       13.6       13.7       86       34.40%       10.750       43.00%       42.50%       424.0       425.0												
30     38.0     76.797     12.0     12.1     76     30.40%     9.500     38.00%     37.50%     374.0     375.0       31     39.5     79.355     12.4     12.5     79     31.60%     9.875     39.50%     39.00%     386.5     387.5       32     40.5     81.918     12.8     12.9     81     32.40%     10.125     40.50%     40.00%     399.0     400.0       33     42.0     84.477     13.2     13.3     84     33.60%     10.500     42.00%     41.50%     411.5     412.5       34     43.0     87.035     13.6     13.7     86     34.40%     10.750     43.00%     42.50%     424.0     425.0											_	
31     39.5     79.355     12.4     12.5     79     31.60%     9.875     39.50%     39.00%     386.5     387.5       32     40.5     81.918     12.8     12.9     81     32.40%     10.125     40.50%     40.00%     399.0     400.0       33     42.0     84.477     13.2     13.3     84     33.60%     10.500     42.00%     41.50%     411.5     412.5       34     43.0     87.035     13.6     13.7     86     34.40%     10.750     43.00%     42.50%     424.0     425.0												
32     40.5     81.918     12.8     12.9     81     32.40%     10.125     40.50%     40.00%     399.0     400.0       33     42.0     84.477     13.2     13.3     84     33.60%     10.500     42.00%     41.50%     411.5     412.5       34     43.0     87.035     13.6     13.7     86     34.40%     10.750     43.00%     42.50%     424.0     425.0												
33     42.0     84.477     13.2     13.3     84     33.60%     10.500     42.00%     41.50%     411.5     412.5       34     43.0     87.035     13.6     13.7     86     34.40%     10.750     43.00%     42.50%     424.0     425.0												
34         43.0         87.035         13.6         13.7         86         34.40%         10.750         43.00%         42.50%         424.0         425.0											_	
						86						
	35				14.1						436.5	437.5



PID	84	184	158	168	105	91	102	96	38	244	245
Step	Road Speed (MPH)	Inst. Fuel Economy (MPG)	Battery- switched (V)	Battery Potential (V)	Intake Manifold Temp. (F)	% Accelerator Pedal	Boost Pressure (PSI)	Fuel Level (%)	2nd Fuel Level (%)	Trip Distance (Mile)	Total Vehicle Distance (Mile)
36	45.5	92.156	14.4	14.5	91	36.40%	11.375	45.50%	45.00%	449.0	450.0
37	47.0	94.715	14.8	14.9	94	37.60%	11.750	47.00%	46.50%	461.5	462.5
38	48.0	92.277	15.2	15.3	96	38.40%	12.000	48.00%	47.50%	474.0	475.0
39	49.5	99.836	15.6	15.7	99	39.60%	12.375	49.50%	49.00%	486.5	487.5
40	51.0	102.398	16.0	16.1	102	40.00%	12.750	51.00%	50.50%	499.0	500.0
41	52.0	104.957	16.4	16.5	104	41.60%	13.000	52.00%	51.50%	511.5	512.5
42	53.5	107.516	16.8	16.9	107	42.80%	13.375	53.50%	53.00%	524.0	525.0
43	54.0	110.078	17.2	17.3	109	43.60%	13.625	54.50%	54.00%	536.5	537.6
44 45	56.0	112.637	17.6	17.7	112	44.80%	14.000	56.00%	55.50%	549.0	550.0
	57.0	115.195 117.758	18.0 18.4	18.1 18.5	114	45.60%	14.250	57.00% 58.50%	56.50% 58.00%	561.5	562.5
46 47	58.5 59.5	120.316	18.8	18.9	117 119	46.80% 47.60%	14.625 14.875	59.50%	59.00%	574.0 586.5	575.0 587.5
48	61.0	120.316	19.2	19.3	122	48.80%	15.250	61.00%	60.50%	599.0	600.0
49	62.0	125.438	19.2	19.7	124	49.60%	15.250	62.00%	61.50%	611.5	612.5
50	63.5	127.996	20.0	20.1	127	50.80%	12.875	63.50%	63.00%	624.0	625.0
51	65.0	130.555	20.4	20.1	130	52.00%	16.250	65.00%	64.50%	636.5	637.5
52	66.0	133.117	20.4	20.9	132	52.80%	16.500	66.00%	65.50%	649.0	650.0
53	67.5	135.676	21.2	21.3	135	54.00%	16.875	67.50%	67.00%	661.5	662.5
54	68.5	138.234	21.6	21.7	137	54.00%	17.125	68.50%	68.00%	674.0	675.0
55	70.0	140.797	22.0	22.1	140	56.00%	17.500	70.00%	69.50%	686.5	687.5
56	71.0	143.355	22.4	22.5	142	56.80%	17.750	71.00%	70.50%	699.0	700.0
57	72.5	145.914	22.0	22.9	145	58.00%	18.125	72.50%	72.00%	711.5	712.5
58	73.5	148.477	23.2	23.3	147	58.80%	18.375	73.50%	73.00%	724.0	725.0
59	75.0	151.035	23.6	23.7	150	60.00%	18.750	75.00%	74.50%	736.5	737.5
60	76.5	153.598	24.0	24.1	153	61.20%	19.125	76.50%	76.00%	749.0	750.0
61	77.5	156.156	24.0	24.5	155	62.00%	19.375	77.50%	77.00%	761.5	762.5
62	79.0	158.715	24.8	24.9	158	63.20%	19.750	79.00%	78.50%	774.0	745.0
63	80.0	161.277	25.2	25.3	160	64.00%	20.000	80.00%	79.50%	786.5	787.5
64	81.5	163.836	25.6	25.7	163	35.20%	20.375	81.50%	81.00%	799.0	800.0
65	82.5	166.395	26.0	26.1	165	66.00%	20.625	82.50%	82.00%	811.5	812.5
66	84.0	168.957	26.4	26.5	168	67.20%	21.000	84.00%	83.50%	824.0	825.0
67	85.0	171.516	26.8	26.9	170	68.00%	21.250	85.00%	84.50%	836.5	837.5
68	86.5	174.074	27.2	27.3	173	69.20%	21.625	86.50%	86.00%	849.0	850.0
69	87.5	176.637	27.6	27.7	175	70.00%	21.875	87.50%	87.00%	861.5	862.5
70	89.0	179.195	28.0	28.1	178	72.10%	22.250	89.00%	88.50%	874.0	875.0
71	90.5	181.754	28.4	28.5	181	72.40%	22.625	90.50%	90.00%	886.5	887.5
72	91.5	18.316	28.8	28.9	183	73.20%	22.875	91.50%	91.00%	899.0	900.0
73	93.0	186.875	29.2	29.3	186	74.40%	23.250	93.00%	92.50%	911.5	912.5
74	94.0	189.434	29.6	29.7	188	75.20%	23.500	94.00%	93.50%	924.0	925.0
75	95.5	191.996	30.0	30.1	191	76.40%	23.875	95.50%	95.00%	936.5	937.5
76	96.5	194.555	30.4	30.5	193	77.20%	24.125	96.50%	96.00%	949.0	950.0
77	98.0	197.113	30.8	30.9	196	78.40%	24.500	98.00%	97.50%	961.5	962.5
78	99.0	199.676	31.2	31.3	198	79.20%	24.750	99.00%	98.50%	974.0	975.0



PID	84	184	158	168	105	91	102	96	38	244	245
Step	Road Speed (MPH)	Inst. Fuel Economy (MPG)	Battery- switched (V)	Battery Potential (V)	Intake Manifold Temp. (F)	% Accelerator Pedal	Boost Pressure (PSI)	Fuel Level (%)	2nd Fuel Level (%)	Trip Distance (Mile)	Total Vehicle Distance (Mile)
79	100.5	202.234	31.6	31.7	201	80.40%	25.125	100.50%	100.00%	986.5	987.5
80	102.0	204.797	32.0	32.1	204	81.60%	25.500	102.00%	101.50%	999.0	1000.0
81	103.0	207.355	194.2	194.3	206	82.40%	25.750	103.00%	102.50%	50949.0	50950.0
82	104.5	209.914	356.5	356.6	209	83.60%	26.125	104.50%	104.00%	100899.0	100900.0
83	105.0	212.477	518.7	518.8	211	84.40%	26.375	105.50%	105.00%	150849.0	150850.0
84	107.0	215.035	681.0	681.1	214	85.60%	26.750	107.00%	106.50%	200799.0	200780.0
85	108.0	217.594	843.2	843.3	216	86.40%	27.000	108.00%	107.50%	250749.0	250750.0
86	109.5	220.156	1005.4	1005.5	219	87.60%	27.375	109.50%	109.00%	300699.0	300670.0
87	110.5	222.715	1167.7	1167.8	221	88.40%	27.625	110.50%	110.00%	350649.0	350650.0
88	112.0	225.273	1323.9	1330.0	224	89.60%	28.000	112.00%	111.50%	400599.0	400600.0
89	113.0	227.836	1492.1	1492.2	226	90.40%	28.250	113.00%	112.50%	450649.0	450550.0
90	114.5	230.395	1654.4	1654.5	229	91.60%	28.625	114.50%	114.00%	500499.0	500500.0
91	116.0	232.935	1816.6	1816.7	232	92.80%	29.000	116.00%	115.50%	550449.0	550450.0
92	117.0	235.516	1978.9	1979.0	234	93.60%	29.250	117.00%	116.50%	600399.0	600400.0
93	118.5	238.074	2141.1	2141.2	237	94.80%	29.625	118.50%	118.00%	650349.0	650350.0
94	119.5	240.633	2303.3	2303.4	239	95.60%	29.875	119.50%	119.00%	700299.0	700300.0
95	121.0	243.195	2465.6	2465.7	242	96.80%	30.250	121.00%	120.50%	750249.0	750250.0
96	122.0	245.754	2627.8	2627.9	244	97.60%	30.500	122.00%	121.50%	800199.0	800200.0
97	123.5	248.313	2790.0	2790.1	247	98.80%	30.875	123.50%	123.00%	850149.0	850150.0
98	124.5	250.875	2952.3	2952.4	249	99.60%	31.125	124.50%	124.00%	900099.0	900100.0
99	126.0	253.434	3114.5	3114.6	252	100.80%	31.500	126.00%	125.50%	950049.0	950050.0
100	127.5	255.996	3276.8	3276.8	255	102.00%	31.875	127.50%	127.50%	1000000.0	1000000.0

# 3.5. Display Panel - Engine Warnings for Engine Premium Plus Edition

Engine Premium edition of Au J1708 Simulator supports 23 engine parameters: it includes:

- 6 Value Package parameters
- 14 Engine Basic parameters
- 3 Engine Warnings
  - Water in fuel indicator (PID 97)
  - Attention / Warning Indicator Lamps (PID 44)
  - Diagnostic code & Occurrence count (PID 194)

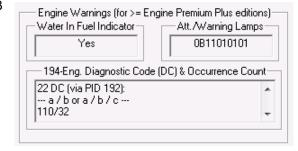


Figure 3 - 6 Engine Warnings for Engine Premium Plus edition

# 3.5.1. Water in fuel indicator (PID 97)

If Warning is OFF (Warning is un-check, Warning LED is OFF), Water in fuel indicator shows "No" from 0 - 100%. If Warning is ON (Warning is checked, Warning LED is ON), Water in fuel indicator status will be "No" between step 0 - 39%, the status will change to "Yes" when step value is between 40 - 100%, it is summarized in table 3 - 9

Table 3 - 9

Water in fuel indicator vs. Step value

	Step	Binary (bit 8)	Water in fuel indicator (PID: 97)
Warning is enabled	0 - 39	01111111	No
Warning is enabled	40 - 100	11111111	Yes
Warning is disabled	0 - 100	01111111	No



### 3.5.2. Engine Attention / Warning Indicator Lamps (PID 44)

When Warning is ON, Engine Attention / Warning Indicator Lamps Status vs. control step is summarized in table 3-10.

Table 3 - 10 Attention / Warning Indicator Lamps Status vs. control step when warning is enabled

Step	Value	Bit 8 - 7:	Reserved	5:	Protect lamp		Amber Iamp	Bit 2 - 1:	lamp	Engine Attention / Warning Indicator Lamps Status (PID: 44)- when Warning is ON
0	11010101	1	1	0	1	0	1	0	1	Protect, Amber, Red lamp are ON
1	11110000	1	1	1	1	0	0	0	0	Protect lamp not available, Amber, Red lamp are OFF
2	11100000	1	1	1	0	0	0	0	0	Protect lamp has error, Amber lamp, Red lamp are OFF
3	11010000	1	1	0	1	0	0	0	0	Protect lamp is ON, Amber lamp, Red lamp are OFF
4	11001100	1	1	0	0	1	1	0	0	Amber lamp not available, Protect, Red lamp are OFF
5	11001000	1	1	0	0	1	0	0	0	Amber lamp has error, Protect and Red lamp are OFF
6	11000100	1	1	0	0	0	1	0	0	Amber lamp is ON, Protect and Red lamp are OFF
7	11000011	1	1	0	0	0	0	1	1	Red lamp not available, Amber, Protect lamp are OFF
8	11000010	1	1	0	0	0	0	1	0	Red lamp has error, Amber lamp, Protect lamp are OFF
9	11000001	1	1	0	0	0	0	0	1	Red lamp is ON, Amber lamp, Protect lamp are OFF
10	11010100	1	1	0	1	0	1	0	0	Protect, Amber lamp are ON, Red lamp is OFF
11	11010001	1	1	0	1	0	0	0	1	Protect, Red lamp are ON, Amber lamp is OFF
12	11000101	1	1	0	0	0	1	0	1	Protect lamp is OFF, Amber and Red lamp are ON
13 - 100	11010101	1	1	0	1	0	1	0	1	Protect, Amber, Red lamp are ON

When Warning is OFF, all the three Attention / Warning Indicator Lamps for Engine (Protect, Amber, Red) are OFF, as shown in table 3-11.

Table 3 - 11 Attention / Warning Indicator Lamps Status when warning is disabled

Step	Value	Bit	8 -7:	Bit	6 -5:	Bit 4	4 -3:	Bit 2	· 1:	Attention / Warning Indicator Lamps Status	
Step	Value	Rese	erved	Protec	ct lamp	Amber lamp		Red lamp		(PID: 44) - Warning is OFF	
0-100	11000000	1	1	0	0	0	0	0	0	Protect, Amber, Red lamps are OFF	

# 3.5.3. Engine Diagnostic Code (DC) and Occurrence count (OC) (PID 194)

There are up to 22 Engine diagnostic code (PID 194) can be simulated in Au J1708/J1587 Simulator.

When Warning is OFF, PID194 will be transmitted once per second with zero warning code.

When Warning is ON, diagnostic code (DC) will be available and controlled by the following control steps:

Table 3 - 12 Engine Diagnostic code and occurrence count vs. Control Step (Warning is ON)

	010 0	
Step	а	b
0	110	32
1	100	33
2	84	34
3	96	35
4	84	36
5	132	37
6	91	38
7	40	39
8	21	114
9	27	55

Step	а	b	С
10	108	168	1
11	190	233	2
12	102	170	3
13	174	171	4
14	97	172	5
15	190	173	6
16	105	174	7
17	70	175	8
18	85	180	9
19	33	244	10
20	168	161	127
21	106	194	20

	40%, 8 DC in format a/b simulated							
	a b							
	84	34						
	96	35						
	84	36						
	132	37						
	91	38						
	40	39						
	21	114						
	27 55							
c	ode cha	aracter						

Sten 22 -

Step 41-60%, 5 DC in the format of a/b/c simulated								
а	a b c							
70	175	8						
85	180	9						
33	244	10						
168	161	127						
106	194	20						

From 61 - 100%, 22 diagnostic codes are send via PID 192, in the format a/b and/or a/b/c

<sup>\*</sup> a -- SID or PID of a standard diagnostic code

<sup>\*</sup> b -- Diagnostic code character

<sup>\*</sup> c -- Occurrence count for the diagnostic code defined by the preceding 2 characters.



From Step 0 - 9%, there are 1 Engine diagnostic code in the format of "a / b" simulated in each step.

From Step 10 - 21%, there are 1 Engine diagnostic code in the format of "a / b / c " simulated in each step.

From Step 22 - 40%, there are 8 diagnostic code in the format of "a / b" simulated in each step.

From Step 41 - 60%, there are 5 diagnostic code in the format of "a / b / c " simulated in each step.

From Step 61 - 100%, all 22 diagnostic code in the format of "a / b" or "a / b / c" will be send via PID 192.

Note: When PID 194's sentences is longer than 21 bytes, PID 192 (Multisection parameters) will be used.

Table 3 - 13 10 Engine Diagnostic code with occurrence count not include

	b	Engine Diagnostic Code Cocurrence count not included				
а	D	Engine Diagnostic Code- Occurrence count not included				
110	32	- Engine Coolant Temperature above normal operational range urrent Status of fault is active, standard DC				
100	33	Engine oil pressure below normal operational range, urrent Status of fault is active, standard DC,				
84	34	Road Speed erratic, intermittent, or incorrect rrent Status of fault is active, standard DC				
96	35	Fuel level sensor voltage above normal or shorted high urrent Status of fault is active, standard DC				
84	36	Road Speed sensor voltage below normal or shorted low Current Status of fault is active, standard DC,				
132	37	Mass Air Flow sensor current below normal or open circuit Current Status of fault is active, standard DC				
91	38	Percent Accelerator Pedal Position sensor current is above normal or grounded circuit Current Status of fault is active, standard DC,				
40	39	Engine Retarder Switches not responding properly. Current Status of fault is active, standard DC.				
21	114	Engine Position Sensor erratic, intermittent, or incorrect Current Status of fault is inactive, standard DC,				
27	55	Variable Geometry Turbocharger Actuator #1 not responding properly.  Current Status of fault is active, standard DC,				

Table 3 - 14 12 Engine Diagnostic code with occurrence count include

а	b	C	Engine Diagnostic Code - Occurrence count included			
108	168	1	- Barometric Pressure is abnormal. DC occurred once, Current Status of fault is active, standard DC			
190	233	2	Engine Speed has abnormal update rate OC occurred 2 times, Current Status of fault is inactive, standard DC			
102	170	3	Boost Pressure has abnormal rate of change OC occurred 3 times, Current Status of fault is active, standard DC,			
174	171	4	Failure mode not identifiable. DC occurred 4 times, Current Status of fault is active, standard DC,			
97	172		Bad intelligent or component (in Water in Fuel Indicator) C occurred 5 times , Current Status of fault is active, standard DC,			
190	173	n	Engine Speed sensor Out of Calibration DC occurred 6 times , Current Status of fault is active, standard DC,			
105	174		Intake Manifold Temperature has special instruction DC occurred 7 times, Current Status of fault is active, standard DC.			
70	175	8	Parking Brake Switch Status Reserved for assignment by the SAE Subcommittee  DC occurred 8 times, Current Status of fault is active, standard DC,			
85	180		Engine Oil Burn Valve sensor Voltage below normal or shorted low DC occurred 9 times, Current Status of fault is active, standard diagnostic code			
	244	10	Fan Clutch Output Device Driver sensor Voltage below normal or shorted low DC occurred 10 times. Current Status of fault is inactive, standard DC.			
			Battery Potential (Voltage) is valid but below normal operational range DC occurred 127 times. Current Status of fault is active, standard DC			
106	194	20	Percent Exhaust Gas Recirculation Valve #2 Position Data erratic, intermittent, or incorrect DC occurred 20 times, Current Status of fault is inactive, expansion DC, PID =106 + 256 = 362			



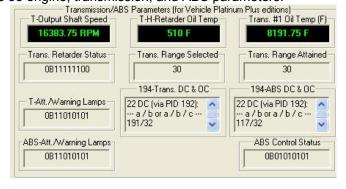
### 3.6. Transmission / ABS Parameters for Vehicle Platinum Plus Edition

Vehicle Platinum plus edition of Au J1708 Simulator supports 38 engine, transmission, and ABS parameters:

- 6 value package Engine parameters
- 14 Engine basic parameters
- 3 Engine Warnings
- 8 Transmission Parameters:
  - Transmission Output Shaft Speed (PID 191)
  - Transmission Hydraulic Retarder Oil Temperature (PID 120)
  - Transmission # 1 Oil Temperature (PID 177)
  - Transmission Retarder Status (PID 47)
  - Transmission Range Selected (PID 162)
  - o Transmission Range Attained (PID 163)
  - o Transmission Attention / Warning Lamps (PID 44)
  - Transmission Diagnostic Code and Occurrence count (PID 194)

#### 7 ABS Parameters:

- o ABS Road Speed (PID 84)
- ABS Battery Potential (PID 168)
- o ABS Primary Pressure (PID 117)
- o ABS Secondary Pressure (PID 118)
- o ABS Control Status (PID 49)
- o ABS Attention / Warning Lamps (PID 44)
- ABS Diagnostic Code and Occurrence count (PID 194)





### 3.6.1. ABS and Transmission Attention / Warning Lamps (PID 44)

When Warning is **OFF**, all the three Attention / Warning Indicator Lamps for Transmission and ABS (Protect, Amber, Red) are OFF, as shown in table 3-15.

Table 3 - 15 Attention / Warning Indicator Lamps Status when Warning is OFF

Warning is OFF		Rese	rved	Protec	t lamp	Amber	lamp	Red la	amp	Attention / Warning Indicator
Step	GUI	8	7	6	5	4	3	2	1	Lamps Status
0 - 100%	11000000	1	1	0	0	0	0	0	0	Protect, Amber, Red lamps are OFF

When Warning is **ON**, <u>Transmission</u> Attention / Warning Indicator Lamps Status vs. control step is summarized in table 3-16.

Table 3 - 16 Transmission Attention / Warning Indicator Lamps Status vs. control step (Warning is ON)

Warning is ON		Transmission Attention / Warning Indicator Lamps Status	
Step	GUI	Transmission Attention / Warning indicator Lamps Status	
0%	11010101	Protect, Amber, Red lamp are ON	
1%	11001100	Amber lamp not available, Protect, Red lamp are OFF	
2%	11001000	Amber lamp has error, Protect and Red lamp are OFF	
3%	11000100	Amber lamp is ON, Protect and Red lamp are OFF	
4%	11000011	Red lamp not available, Amber, Protect lamp are OFF	
5%	11000010	Red lamp has error, Amber, Protect lamp are OFF	
6%	11000001	Red lamp is ON, Amber, Protect lamp are OFF	
7%	11010100	Protect, Amber lamp are ON, Red lamp is OFF	
8%	11010001	Protect, Red lamp are ON, Amber lamp is OFF	
9%	11000101	Amber, Red lamp are ON, Protect lamp is OFF,	
10%	11110000	Protect lamp not available, Amber, Red lamp are OFF	
11%	11100000	Protect lamp has error, Amber, Red lamp are OFF	
12%	11010000	Protect lamp is ON, Amber, Red lamp are OFF	
13 - 100%	11010101	Protect, Amber, Red lamp are ON	



When warning is **ON**, <u>ABS</u> Attention/Warning Indicator Lamps Status vs. control step is summarized in table 3-17. Table 3 - 17 ABS Attention / Warning Indicator Lamps Status vs. control step (Warning is ON)

Warning is ON		ABS Attention / Warning Indicator Lamps Status	
Step	GUI	ABS Attention / Warning indicator Lamps Status	
0%	11010101	Protect, Amber, Red lamp are ON	
1%	11000011	Red lamp not available, Amber, Protect lamp are OFF	
2%	11000010	Red lamp has error, Amber, Protect lamp are OFF	
3%	11000001	Red lamp is ON, Amber, Protect lamp are OFF	
4%	11010100	Protect, Amber lamp are ON, Red lamp is OFF	
5%	11010001	Protect, Red lamp are ON, Amber lamp is OFF	
6%	11000101	Amber, Red lamp are ON, Protect lamp is OFF,	
7%	11110000	Protect lamp not available, Amber, Red lamp are OFF	
8%	11100000	Protect lamp has error, Amber, Red lamp are OFF	
9%	11010000	Protect lamp is ON, Amber, Red lamp are OFF	
10%	11001100	Amber lamp not available, Protect, Red lamp are OFF	
11%	11001000	Amber lamp has error, Protect and Red lamp are OFF	
12%	11000100	Amber lamp is ON, Protect and Red lamp are OFF	
13 - 100 %	11010101	Protect, Amber, Red lamp are ON	

### 3.6.2. ABS Control Status (PID 49)

At step 0 - 1%, and 13 - 99%, no matter Warning is ON or OFF, ABS control status bit 8 - 3 is always set at 000000, which means ABS off-road function switch is Off, ABS retarder control and brake control are Not Active.

At step 100%, no matter Warning is ON or OFF, ABS control status bit 8 - 3 of is always set at 010101, which means ABS off-road function switch is ON, ABS retarder control and brake control are Active.

At step 0 - 1%, and 13 - 100%, ABS control status bit 2 - 1 will change as Warning is turned ON or OFF. When Warning is ON, ABS control status bit 2 - 1 is set as 01, which means ABS warning lamp is ON; when Warning is OFF, ABS control status bit 2 - 1 is set as 00, which means ABS warning lamp is OFF.

ABS control status at step 2 - 12 %, the value is not affected whether Warning is ON or OFF.

Table 3 - 18 ABS control status at Step 0%, 1%, and from 13% to 100%

Step	Warning ON	Warning OFF	ABS Control Status (PID = 49) (0x31)
0 - 1, 13 - 99	00000001 00000000		ABS off-road function switch is Off, retarder control, brake control are Not active When Warning is enabled, ABS warning Lamp will be ON; When Warning is disabled, ABS warning Lamp will be OFF
2	0000010		ABS warning lamp has Error
3	0000011		ABS warning lamp Not Available
4	00000100		ABS brake control is Active
5	00001000		ABS brake control has Error
6	00001100		ABS brake control is Not Available
7	00010000		ABS retarder control is Active
8	00100000		ABS retarder control has Error
9	00110000		ABS retarder control is Not Available
10	01000000		ABS off-road function switch is ON
11	10000000		ABS off-road function switch has Error
12	11000000		ABS off-road function switch is Not Available
100	01010101 01010100		ABS off-road function switch is On, retarder control and brake control are Active When Warning is enabled, ABS warning Lamp will be ON; When Warning is disabled, ABS warning Lamp will be OFF

# 3.6.3. Transmission Retarder Status (PID 47)

Transmission retarder status vs. control step in Au J1708 Simulator is listed in Table 3 - 19.



Table 3 - 19 Transmission retarder status vs. contro	steps
--	-------

Step	GUI Display	Transmission Retarder Status (PID 47)
0	11111100	Retarder is Off
1	11111111	Retarder not available
2	11111110	Retarder has error
3	11111101	Retarder is On
4 - 100	11111100	Retarder is Off

### 3.6.4. Transmission Diagnostic Code (DC) and Occurrence count (OC) (PID 194)

There are up to 22 Transmission diagnostic code (PID 194) can be simulated in Au J1708/J1587 Simulator. When warning is OFF, PID 194 will be transmitted once per second with zero warning code.

When Warning is ON, diagnostic code (DC) will be available and controlled by the following control steps:

Table 3 - 20 Transmission DC vs. Control Step for Vehicle Platinum Edition (Warning ON)

1 able 3 - 20				
Step	а	b		
0	191	32		
1	120	33		
2	47	34		
3	177	35		
4	163	36		
5	7	53		
6	8	54		
7	9	119		
8	10	50		
9	11	55		

Step	а	b	С		
10	69	232	1		
11	64	169	2		
12	124	170	3		
13	127	171	4		
14	12	188	5		
15	13	189	6		
16	14	190	7		
17	15	255	8		
18	16	180	9		
19	18	180	10		
20	55	177	128		
21	63	242	255		
icanostic codo					

_					
	Step 22 - 40%, 8 transmission DC a/b simulated				
	а	b			
	47	34			
	177	35			
	163	36			
	7	53			
	8	54			
	9	119			
	10	50			
	11	55			
	* h Dies				

	Step 41-60%, 5 DC in the format of a/b/c simulated				
а	b c				
15	255	8			
16	180	9			
18	180	10			
55	177	128			
63	242	255			

From 61 - 100%, 22 diagnostic codes are send via PID 192, in the format a/b and/or a/b/c

From Step 0 - 9%, there are 1 Transmission diagnostic code in the format of "a/b" simulated in each step.

From Step 10 - 21%, there are 1 Transmission diagnostic code in the format of "a/b/c" simulated in each step.

From Step 22 - 40%, there are 8 Transmission diagnostic code in the format of "a/b" simulated in each step.

From Step 41 - 60%, there are 5 Transmission diagnostic code in the format of "a/b/c" simulated in each step.

From Step 61 - 100%, all 22 Transmission diagnostic code in the format of "a / b " or "a / b / c " via PID 192.

Table 3 - 21 10 Transmission Diagnostic Code with Occurrence count not included

а	b	Transmission DC - Occurrence count NOT included
191	32	Transmission Output Shaft Speed above normal operational range Occurrence count not included, Current Status of fault is active, standard dc, low character is PID.
120	33	Hydraulic Retarder Oil Temperature below normal operational range Occurrence count not included, Current Status of fault is active, standard dc, low character is PID.
47	34	Retarder Status erratic, intermittent, or incorrect Occurrence count not included, Current Status of fault is active, standard dc, low character is PID.
177	35	Transmission #1 Oil Temperature above normal or shorted high Occurrence count not included, Current Status of fault is active, standard dc, low character is PID.
163	36	Transmission Range Attained is below normal or shorted low.  Occurrence count not included, Current Status of fault is active, standard dc, low character is PID.
7	53	Lockup Solenoid Valve sensor current below normal or open circuit Occurrence count not included, Current Status of fault is active, standard dc, low character is SID.
8	54	Forward Solenoid Valve sensor current above normal or grounded circuit Occurrence count not included, Current Status of fault is active, standard dc, low character is SID.
9	119	Low Signal Solenoid Valve mechanical system not responding properly Occurrence count not included, Current Status of fault is inactive, standard dc, low character is SID.
10	50	Retarder Enable Solenoid Valve erratic, intermittent, or incorrect Occurrence count not included, Current Status of fault is active, standard dc, low character is SID.
11	55	Retarder Modulation Solenoid Valve mechanical system not responding properly Occurrence count not included, Current Status of fault is active, standard dc, low character is SID

<sup>\*</sup> a -- SID or PID of a standard diagnostic code

<sup>\*</sup> b -- Diagnostic code character

<sup>\*</sup> c -- Occurrence count for the diagnostic code defined by the preceding 2 characters.



Table 3 - 22	12 Transmission Diagnostic Code with Occurrence count included
1 4010 0 - 22	12 Transmission Diagnostic Code With Occurrence Count included

а	b	С	Transmission DC - Occurrence count included
64	169	2	Direction Switch Status has abnormal update rate DC occurred 2 times; Current Status of fault is active, standard dc, low character is PID
124	170	3	Transmission Oil Level Abnormal rate of change DC occurred 3 times, Current Status of fault is active, standard dc, low character is PID
127	171	4	Transmission Oil Pressure sensor Failure mode not identifiable DC occurred 4 times, Current Status of fault is active, standard dc, low character is PID
12	188	5	Retarder Response Solenoid Valve sensor has Bad intelligent device or component DC occurred 5 times, Current Status of fault is active, standard dc, low character is SID
13	189	6	Differential Lock Solenoid Valve sensor is Out of Calibration DC occurred 6 times, Current Status of fault is active, standard dc, low character is SID
14	190	7	Engine/Transmission Match has Special Instructions DC occurred 7 times, Current Status of fault is active, standard dc, low character is SID
15	255	8	Retarder Modulation Request Sensor failure type is reserved for future assignment by the SAE Subcommittee , DC occurred 8 times, Current Status of fault is inactive, standard dc, low character is SID
16	180	9	Neutral Start Output voltage below normal or shorted low DC occurred 9 times, Current Status of fault is active, standard dc, low character is SID
18	180	10	Primary Shift Selector voltage below normal or shorted low DC occurred 10 times, Current Status of fault is active, standard dc, low character is SID
55	177	128	Clutch Actuator data is valid but below normal operational range DC occurred 128 times, Current Status of fault is active, standard dc, low character is SID
63	242	255	Output Shaft Speed Sensor erratic, intermittent, or incorrect DC occurred 255 times, Current Status of fault is inactive, standard dc, low character is SID

### 3.6.5. ABS Diagnostic Code (DC) and Occurrence count (OC) (PID 194)

There are up to 22 ABS diagnostic code (PID 194) simulated in Au J1708/J1587 Simulator.

When warning is OFF, PID 194 will be transmitted once per second with zero warning code.

When Warning is ON, diagnostic code (DC) will be available and controlled by the following control steps:

Table 3 - 23

	Tabi	<del>C 3 - 23</del>
Step	а	b
0	117	32
1	118	33
2	1	50
3	2	51
4	3	52
5	4	53
6	5	118
7	6	55
8	7	50
9	8	55

ABS DC vs. Control Step for Vehicle Platinum Edition (Warning ON)

,,,,,,,,,,,,,,,,,,,,,,,,,,,,,,,,,,,,,,,	<del>0 10.</del> C	20116101	otop io
Step	а	b	С
10	8	168	1
11	65	169	2
12	12	234	3
13	134	171	4
14	13	188	5
15	22	253	6
16	23	190	7
17	25	191	8
18	31	180	9
19	54	180	10
20	103	241	126
21	104	178	254

40%, 8 ABS DC in format a/b are simulated					
a b					
1	50				
2	51				
3	52				
4	53				
5	118				
6	55				
7	50				
8	55				

Step 22 -

Step 41-60%, 5 DC in the format of a/b/c simulated						
а	С					
25	191	8				
31	180	9				
54	180	10				
103	241	126				
104	178	254				

From 61 - 100%, 22 ABS diagnostic codes are send via PID 192, in the format a/b and/or a/b/c

From Step 0 - 9%, there are 1 ABS diagnostic code in the format of "a / b" simulated in each step.

From Step 10 - 21%, there are 1 ABS diagnostic code in the format of "a / b / c " simulated in each step.

From Step 22 - 40%, there are 8 ABS diagnostic code in the format of "a / b " simulated in each step.

From Step 41 - 60%, there are 5 ABS diagnostic code in the format of "a / b / c " simulated in each step.

From Step 61 - 100%, all 22 Transmission diagnostic code in the format of "a / b" or "a / b / c" are send via PID 192.

<sup>\*</sup> a -- SID or PID of a standard diagnostic code

<sup>\*</sup> b -- Diagnostic code character

<sup>\*</sup> c -- Occurrence count for the diagnostic code defined by the preceding 2 characters.

T-61- 0 04	40 ADO Diamantia	O- ditla O	الممامين المماث الممال المينية
Table 3 - 24	TO ABS Diagnostic	Code with Occurrence	count not included

а	b	ABS DC (via PID 192) - Occurrence count NOT included
117	32	Brake Primary Pressure is valid but above normal operational range Occurrence count not included, Current Status of fault is active, standard dc, low character is PID
118	33	Brake Secondary Pressure is valid but below normal operational range Occurrence count not included, Current Status of fault is active, standard dc, low character is PID
1	50	ABS Axle 1 Left Wheel Sensor is erratic, intermittent, or incorrect Occurrence count not included, Current Status of fault is active, standard dc, low character is PID
2	51	ABS Axle 1 Right Wheel Sensor above normal or shorted high Occurrence count not included, Current Status of fault is active, standard dc, low character is PID
3	52	ABS Axle 2 Left Wheel Sensor is below normal or shorted low.  Occurrence count not included, Current Status of fault is active, standard dc, low character is PID
4	53	ABS Axle 2 Right Wheel Sensor current below normal or open circuit Occurrence count not included, Current Status of fault is active, standard dc, low character is SID.
5	118	ABS Axle 3 Left Wheel Sensor current above normal or grounded circuit Occurrence count not included, Current Status of fault is inactive, standard dc, low character is SID.
6	55	ABS Axle 3 Right Wheel Sensor mechanical system not responding properly Occurrence count not included, Current Status of fault is active, standard dc, low character is SID.
7	50	ABS Axle 1 Left Pressure Modulation Valve erratic, intermittent, or incorrect Occurrence count not included, Current Status of fault is active, standard dc, low character is SID.
8	55	ABS Axle 1 Right Pressure Modulation Valve mechanical system not responding properly Occurrence count not included, Current Status of fault is active, standard dc, low character is SID.

Table 3 - 25 12 ABS Diagnostic Code with Occurrence count included

		Table 6 26 12 / 126 Buginestic Gode With Godeline Holder						
а	b	С	ABS 22 DC (via PID 192) - Occurrence count included					
8	168	1	Brake System Air Pressure Low Warning Switch Status has abnormal frequency, pulse width, or period, DC occurred once; Current Status of fault is inactive, standard DC, low character is PID.					
65	169	2	Brake Switch Status Abnormal update rate DC occurred 2 time, Current Status of fault is active, standard DC, low character is PID					
12	234	3	Brake Stroke Status Abnormal rate of change DC occurred 3 times, Current Status of fault is active, standard DC, low character is PID					
134	171	4	Wheel Speed Sensor Status Failure mode not identifiable DC occurred 4 times, Current Status of fault is active, standard DC, low character is PID					
13	188	5	Retarder Control Relay voltage Bad intelligent device or component DC occurred 5 times, Current Status of fault is active, standard DC, low character is SID					
22	253	6	Speed Signal Input Out of Calibration DC occurred 6 times, Current Status of fault is active, standard DC, low character is SID					
23	190	7	Tractor ABS Warning Light Bulb has Special Instructions DC occurred 7 times, Current Status of fault is active, standard DC, low character is SID					
25	191	8	Wheel Sensor, ABS Axle 1 Average has DC, it is reserved for future assignment by the SAE Subcommittee. DC occurred 8 times, Current Status of fault is inactive, standard DC, low character is SID					
31	180	9	Trailer Brake Slack Out of Adjustment Forward Axle Left Voltage below normal or shorted low.  DC occurred 9 times, Current Status of fault is active, standard DC, low character is SID					
54	180	10	Hydraulic Pump Motor Voltage below normal or shorted low DC occurred 10 times, Current Status of fault is active, standard DC, low character is SID					
103	241	126	Reserved for future assignment by SAE valid but below normal operational range DC occurred 128 times; Current Status of fault is inactive, standard DC, low character is SID					
104	178	254	Reserved for future assignment by SAE valid but below normal operational range DC occurred 254 times; Current Status of fault is active, standard DC; low character is SID					

### 3.6.6. ABS and Transmission Data Configuration

There are 4 ABS related parameters and 5 Transmission related parameters simulated in Au J1708/J1587 Simulator. Data configuration vs. control steps are listed in Table 3 - 25.



Table 3 - 25 ABS and Transmission Data Configuration vs. Control Step

Speed   Pressure   P		4.5	Table 3 -			Insmission Data Configuration vs. Control Step						
Step												00
Step   Speed (MPH)   Pressure (PSI)   C(PSI)							120	177 162		1	63	
1	p S	Speed	Pressure	Pressure	Potential	Speed						nge ined
1         1.5         1.2         0.6         0.55         101.00         4         -7377.00         P           2         3.0         3.0         2.4         0.95         201.00         10         -6561.75         R         9           3         4.0         4.2         3.6         1.35         301.00         14         -5746.50         R         8         R           4         5.5         6.0         5.4         1.75         401.00         20         -4931.25         R         7         R           5         6.5         7.2         6.6         2.15         501.00         24         -4116.00         R         6         R           6         7.5         9.0         8.4         2.55         601.00         30         -3301.00         R         5         R           7         9.0         10.2         9.6         2.95         701.00         34         -2485.75         R         4         R           8         10.0         11.2         11.4         3.35         801.00         40         -1670.50         R         3         R           10         13.0         15.0         14.4	0	0.0	0.0	0.0	0.00	0.00	0	-8128.00		Р		Р
2         3.0         3.0         2.4         0.95         201.00         10         -6561.75         R         9           3         4.0         4.2         3.6         1.35         301.00         14         -5746.50         R         8         R           4         5.5         6.0         5.4         1.75         401.00         20         -431.25         R         7         7           5         6.5         7.2         6.6         2.15         501.00         24         -4116.00         R         6         R           6         7.5         9.0         8.4         2.55         601.00         30         -3301.00         R         5         R           7         9.0         10.2         9.6         2.95         701.00         34         -2485.75         R         4         R           8         10.0         12.0         11.4         3.35         801.00         40         -1670.00         R         1         R         9           11.5         13.2         12.6         3.75         901.00         44         -855.25         R         2         R         1           10 <t< td=""><td>1</td><td>1.5</td><td>1.2</td><td>0.6</td><td>0.55</td><td>101.00</td><td>4</td><td></td><td></td><td>Р</td><td></td><td>Р</td></t<>	1	1.5	1.2	0.6	0.55	101.00	4			Р		Р
3	2	3.0	3.0	2.4	0.95		10		R	9		Р
4         5.5         6.0         5.4         1.75         401.00         20         4931.25         R         7         R           5         6.5         7.2         6.6         2.15         501.00         24         4116.00         R         6         R           6         7.5         9.0         8.4         2.55         601.00         30         -3301.00         R         5         R           7         9.0         10.2         9.6         2.95         701.00         34         -2485.75         R         4         R           8         10.0         12.0         11.4         3.35         801.00         40         -1670.50         R         3         R           9         11.5         13.2         12.6         3.75         901.00         44         -855.25         R         2         R           10         13.0         15.0         14.4         4.15         1001.00         50         -40.00         R         R         R           11         14.5         16.8         16.2         4.55         1101.00         66         -23.50         N         N         14         18.0         21.0		4.0			1.35	301.00	14		R	8	R	9
5         6.5         7.2         6.6         2.15         501.00         24         -4116.00         R         6         R           6         7.5         9.0         8.4         2.55         601.00         30         -3301.00         R         5         R           7         9.0         10.2         9.6         2.95         701.00         34         -2485.75         R         4         R           8         10.0         12.0         11.4         3.35         801.00         40         -1670.50         R         3         R           9         11.5         13.2         12.6         3.75         901.00         44         -855.25         R         2         R           10         13.0         15.0         14.4         4.15         1001.00         50         -40.00         R         1         R         R         1         R         1         1         1.1         14.5         16.8         16.2         4.55         1101.00         56         -34.50         R         R         R         1         R         1         1         1         1.1         1.1         1.1         1.1         1.1         1.1												8
6         7.5         9.0         8.4         2.55         601.00         30         -3301.00         R         5         R           7         9.0         10.2         9.6         2.95         701.00         34         2485.75         R         4         R           8         10.0         12.0         11.4         3.35         801.00         40         -1670.50         R         3         R           9         11.5         13.2         12.6         3.75         901.00         44         -855.25         R         2         R           10         13.0         15.0         14.4         4.15         1001.00         50         -40.00         R         1         R           11         14.5         16.8         16.2         4.55         1101.00         56         -34.50         R         R           12         15.5         18.0         17.4         4.95         1201.00         60         -29.00         N           13         17.0         19.8         19.2         5.35         1301.00         66         -23.50         N           14         18.0         21.0         20.4         5.75							24			6		7
7         9.0         10.2         9.6         2.95         701.00         34         -2485.75         R         4         R           8         10.0         12.0         11.4         3.35         801.00         40         -1670.50         R         3         R           9         11.5         13.2         12.6         3.75         901.00         44         -855.25         R         2         R           10         13.0         15.0         14.4         4.15         1001.00         50         -40.00         R         1         R           11         14.5         16.8         16.2         4.55         1101.00         50         -34.60         R         R           12         15.5         18.0         17.4         4.95         1201.00         60         -29.00         N           13         17.0         19.8         19.2         5.35         1301.00         66         -23.50         N           14         18.0         21.0         20.4         5.75         1401.00         70         -18.00         N         C         N           15         19.5         22.8         22.2         6.15	6						30			5	R	6
8         10.0         12.0         11.4         3.35         801.00         40         -1670.50         R         3         R           9         11.5         13.2         12.6         3.75         901.00         44         -855.25         R         2         R           10         13.0         15.0         14.4         4.15         1001.00         50         -40.00         R         1         R         R           11         14.5         16.8         16.2         4.55         1101.00         56         -34.50         R         R         R         R           12         15.5         18.0         17.4         4.95         1201.00         60         -29.00         N         N           13         17.0         19.8         19.2         5.35         1301.00         66         -23.50         N         N           14         18.0         21.0         20.4         5.75         1401.00         70         -18.00         N         C         N           15         19.5         22.8         22.2         6.15         1501.00         76         -12.50         D         N           16 <td< td=""><td></td><td></td><td></td><td></td><td></td><td></td><td></td><td></td><td></td><td></td><td></td><td>5</td></td<>												5
9         11.5         13.2         12.6         3.75         901.00         44         -855.25         R         2         R           10         13.0         15.0         14.4         4.15         1001.00         50         -40.00         R         1         R           11         14.5         16.8         16.2         4.55         1101.00         56         -34.50         R         R         R           12         15.5         18.0         17.4         4.95         1201.00         60         -29.00         N         N           13         17.0         19.8         19.2         5.35         1301.00         66         -23.50         N										3		4
10												3
111         14.5         16.8         16.2         4.55         1101.00         56         -34.50         R         R           12         15.5         18.0         17.4         4.95         1201.00         60         -29.00         N           13         17.0         19.8         19.2         5.35         1301.00         66         -23.50         N           14         18.0         21.0         20.4         5.75         1401.00         70         -18.00         N         C         N           15         19.5         22.8         22.2         6.15         1501.00         76         -12.50         D         N           16         20.5         24.0         23.4         6.55         1601.00         80         -7.00         D         1           17         22.0         25.8         25.2         6.95         1701.00         86         -1.50         D         2         D           18         23.0         27.0         26.4         7.35         1801.00         90         4.00         L         L         C           19         24.5         28.8         28.2         7.75         1901.00         10												2
12         15.5         18.0         17.4         4.95         1201.00         60         -29.00         N           13         17.0         19.8         19.2         5.35         1301.00         66         -23.50         N           14         18.0         21.0         20.4         5.75         1401.00         70         -18.00         N         C         N           15         19.5         22.8         22.2         6.15         1501.00         76         -12.50         D         N           16         20.5         24.0         23.4         6.55         1601.00         80         -7.00         D         1           17         22.0         25.8         25.2         6.95         1701.00         86         -1.50         D         2         D           18         23.0         27.0         26.4         7.35         1801.00         90         4.00         L         L         D           19         24.5         28.8         28.2         7.75         1901.00         96         9.50         L         1           20         26.0         30.6         30.0         8.15         2001.00         102 </td <td></td> <td></td> <td></td> <td></td> <td></td> <td></td> <td></td> <td></td> <td></td> <td>-</td> <td></td> <td>1</td>										-		1
13         17.0         19.8         19.2         5.35         1301.00         66         -23.50         N           14         18.0         21.0         20.4         5.75         1401.00         70         -18.00         N         C         N           15         19.5         22.8         22.2         6.15         1501.00         76         -12.50         D         N           16         20.5         24.0         23.4         6.55         1601.00         80         -7.00         D         1           17         22.0         25.8         25.2         6.95         1701.00         86         -1.50         D         2         D           18         23.0         27.0         26.4         7.35         1801.00         90         4.00         L         L         D           19         24.5         28.8         28.2         7.75         1901.00         96         9.50         L         1           20         26.0         30.6         30.0         8.15         2001.00         102         15.00         L         2         L           21         27.0         31.8         31.2         8.55											11	R
14         18.0         21.0         20.4         5.75         1401.00         70         -18.00         N         C         N           15         19.5         22.8         22.2         6.15         1501.00         76         -12.50         D         N           16         20.5         24.0         23.4         6.55         1601.00         80         -7.00         D         1           17         22.0         25.8         25.2         6.95         1701.00         86         -1.50         D         2         D           18         23.0         27.0         26.4         7.35         1801.00         90         4.00         L         L         D           19         24.5         28.8         28.2         7.75         1901.00         96         9.50         L         1           20         26.0         30.6         30.0         8.15         2001.00         102         15.00         L         2         L           21         27.0         31.8         31.2         8.55         2101.00         106         20.50         1         L           22         28.5         33.6         33.0									NI			N
15         19.5         22.8         22.2         6.15         1501.00         76         -12.50         D         N           16         20.5         24.0         23.4         6.55         1601.00         80         -7.00         D         1           17         22.0         25.8         25.2         6.95         1701.00         86         -1.50         D         2         D           18         23.0         27.0         26.4         7.35         1801.00         90         4.00         L         D         D         1         D         A         0         L         D         D         2         D         D         4.00         L         L         D         D         4         D         4         D         A         D         A         D         A         D         A         D <td></td> <td></td> <td></td> <td></td> <td></td> <td></td> <td></td> <td></td> <td></td> <td>_</td> <td>N</td> <td>IN</td>										_	N	IN
16         20.5         24.0         23.4         6.55         1601.00         80         -7.00         D         1           17         22.0         25.8         25.2         6.95         1701.00         86         -1.50         D         2         D           18         23.0         27.0         26.4         7.35         1801.00         90         4.00         L         D           19         24.5         28.8         28.2         7.75         1901.00         96         9.50         L         1           20         26.0         30.6         30.0         8.15         2001.00         102         15.00         L         2         L           21         27.0         31.8         31.2         8.55         2101.00         106         20.50         1         L           22         28.5         33.6         33.0         8.95         2201.00         112         26.00         2           23         29.5         34.8         34.2         9.35         2301.00         116         31.50         3           24         31.0         36.6         36.0         9.75         2401.00         122         37.									IN			С
17         22.0         25.8         25.2         6.95         1701.00         86         -1.50         D         2         D           18         23.0         27.0         26.4         7.35         1801.00         90         4.00         L         D           19         24.5         28.8         28.2         7.75         1901.00         96         9.50         L         1           20         26.0         30.6         30.0         8.15         2001.00         102         15.00         L         2         L           21         27.0         31.8         31.2         8.55         2101.00         106         20.50         1         L           22         28.5         33.6         33.0         8.95         2201.00         112         26.00         2           23         29.5         34.8         34.2         9.35         2301.00         116         31.50         3         2           24         31.0         36.6         36.0         9.75         2401.00         126         42.50         5         5           26         33.5         39.6         39.0         10.55         2601.00         132									D		14	D
18         23.0         27.0         26.4         7.35         1801.00         90         4.00         L         D           19         24.5         28.8         28.2         7.75         1901.00         96         9.50         L         1           20         26.0         30.6         30.0         8.15         2001.00         102         15.00         L         2         L           21         27.0         31.8         31.2         8.55         2101.00         106         20.50         1         L         2         L           22         28.5         33.6         33.0         8.95         2201.00         112         26.00         2         2           23         29.5         34.8         34.2         9.35         2301.00         116         31.50         3         3           24         31.0         36.6         36.0         9.75         2401.00         122         37.00         4           25         31.5         37.8         37.2         10.15         2501.00         126         42.50         5           26         33.5         39.6         39.0         10.55         2601.00         1											D	1
19         24.5         28.8         28.2         7.75         1901.00         96         9.50         L         1           20         26.0         30.6         30.0         8.15         2001.00         102         15.00         L         2         L           21         27.0         31.8         31.2         8.55         2101.00         106         20.50         1         L           22         28.5         33.6         33.0         8.95         2201.00         112         26.00         2           23         29.5         34.8         34.2         9.35         2301.00         116         31.50         3           24         31.0         36.6         36.0         9.75         2401.00         122         37.00         4           25         31.5         37.8         37.2         10.15         2501.00         126         42.50         5           26         33.5         39.6         39.0         10.55         2601.00         132         48.00         6           27         34.5         40.8         40.2         10.95         2701.00         136         53.50         7           28									D		D	2
20         26.0         30.6         30.0         8.15         2001.00         102         15.00         L         2         L           21         27.0         31.8         31.2         8.55         2101.00         106         20.50         1         L           22         28.5         33.6         33.0         8.95         2201.00         112         26.00         2           23         29.5         34.8         34.2         9.35         2301.00         116         31.50         3           24         31.0         36.6         36.0         9.75         2401.00         122         37.00         4           25         31.5         37.8         37.2         10.15         2501.00         126         42.50         5           26         33.5         39.6         39.0         10.55         2601.00         132         48.00         6           27         34.5         40.8         40.2         10.95         2701.00         136         53.50         7           28         36.0         42.6         42.0         11.35         2801.00         142         59.00         8           29         37.0 <td></td> <td></td> <td></td> <td></td> <td></td> <td></td> <td></td> <td></td> <td>L</td> <td>1</td> <td></td> <td>L</td>									L	1		L
21       27.0       31.8       31.2       8.55       2101.00       106       20.50       1       L         22       28.5       33.6       33.0       8.95       2201.00       112       26.00       2         23       29.5       34.8       34.2       9.35       2301.00       116       31.50       3         24       31.0       36.6       36.0       9.75       2401.00       122       37.00       4         25       31.5       37.8       37.2       10.15       2501.00       126       42.50       5         26       33.5       39.6       39.0       10.55       2601.00       132       48.00       6         27       34.5       40.8       40.2       10.95       2701.00       136       53.50       7         28       36.0       42.6       42.0       11.35       2801.00       142       59.00       8         29       37.0       43.8       43.2       11.75       2901.00       146       64.50       9         30       38.5       45.6       45.0       12.15       3001.00       152       70.00       1       0         31 <td></td> <td></td> <td></td> <td></td> <td></td> <td></td> <td></td> <td></td> <td>L</td> <td></td> <td>L</td> <td>1</td>									L		L	1
22       28.5       33.6       33.0       8.95       2201.00       112       26.00       2         23       29.5       34.8       34.2       9.35       2301.00       116       31.50       3         24       31.0       36.6       36.0       9.75       2401.00       122       37.00       4         25       31.5       37.8       37.2       10.15       2501.00       126       42.50       5         26       33.5       39.6       39.0       10.55       2601.00       132       48.00       6         27       34.5       40.8       40.2       10.95       2701.00       136       53.50       7         28       36.0       42.6       42.0       11.35       2801.00       142       59.00       8         29       37.0       43.8       43.2       11.75       2901.00       146       64.50       9         30       38.5       45.6       45.0       12.15       3001.00       152       70.00       1       0         31       39.5       47.4       46.8       12.95       3201.00       162       81.00       1       2       1 <t< td=""><td></td><td></td><td></td><td></td><td></td><td></td><td></td><td></td><td></td><td>1</td><td>L</td><td>2</td></t<>										1	L	2
24       31.0       36.6       36.0       9.75       2401.00       122       37.00       4         25       31.5       37.8       37.2       10.15       2501.00       126       42.50       5         26       33.5       39.6       39.0       10.55       2601.00       132       48.00       6         27       34.5       40.8       40.2       10.95       2701.00       136       53.50       7         28       36.0       42.6       42.0       11.35       2801.00       142       59.00       8         29       37.0       43.8       43.2       11.75       2901.00       146       64.50       9         30       38.5       45.6       45.0       12.15       3001.00       152       70.00       1       0         31       39.5       47.4       46.8       12.55       3101.00       158       75.50       1       1       1         32       41.0       48.6       48.0       12.95       3201.00       162       81.00       1       2       1         33       42.5       50.4       49.8       13.35       3301.00       168       86.50 <td>22</td> <td>28.5</td> <td></td> <td>33.0</td> <td></td> <td></td> <td>112</td> <td></td> <td></td> <td>2</td> <td></td> <td>1</td>	22	28.5		33.0			112			2		1
25         31.5         37.8         37.2         10.15         2501.00         126         42.50         5           26         33.5         39.6         39.0         10.55         2601.00         132         48.00         6           27         34.5         40.8         40.2         10.95         2701.00         136         53.50         7           28         36.0         42.6         42.0         11.35         2801.00         142         59.00         8           29         37.0         43.8         43.2         11.75         2901.00         146         64.50         9           30         38.5         45.6         45.0         12.15         3001.00         152         70.00         1         0           31         39.5         47.4         46.8         12.55         3101.00         158         75.50         1         1         1           32         41.0         48.6         48.0         12.95         3201.00         162         81.00         1         2         1           33         42.5         50.4         49.8         13.35         3301.00         168         86.50         1         3 </td <td>23</td> <td>29.5</td> <td>34.8</td> <td>34.2</td> <td>9.35</td> <td>2301.00</td> <td>116</td> <td>31.50</td> <td></td> <td>3</td> <td></td> <td>2</td>	23	29.5	34.8	34.2	9.35	2301.00	116	31.50		3		2
26       33.5       39.6       39.0       10.55       2601.00       132       48.00       6         27       34.5       40.8       40.2       10.95       2701.00       136       53.50       7         28       36.0       42.6       42.0       11.35       2801.00       142       59.00       8         29       37.0       43.8       43.2       11.75       2901.00       146       64.50       9         30       38.5       45.6       45.0       12.15       3001.00       152       70.00       1       0         31       39.5       47.4       46.8       12.55       3101.00       158       75.50       1       1       1         32       41.0       48.6       48.0       12.95       3201.00       162       81.00       1       2       1         33       42.5       50.4       49.8       13.35       3301.00       168       86.50       1       3       1         34       43.5       51.6       51.0       13.75       3401.00       172       92.00       1       4       1         35       45.0       53.4       52.8       14	24	31.0	36.6	36.0	9.75	2401.00	122	37.00		4		3
27     34.5     40.8     40.2     10.95     2701.00     136     53.50     7       28     36.0     42.6     42.0     11.35     2801.00     142     59.00     8       29     37.0     43.8     43.2     11.75     2901.00     146     64.50     9       30     38.5     45.6     45.0     12.15     3001.00     152     70.00     1     0       31     39.5     47.4     46.8     12.55     3101.00     158     75.50     1     1     1       32     41.0     48.6     48.0     12.95     3201.00     162     81.00     1     2     1       33     42.5     50.4     49.8     13.35     3301.00     168     86.50     1     3     1       34     43.5     51.6     51.0     13.75     3401.00     172     92.00     1     4     1       35     45.0     53.4     52.8     14.15     3501.00     178     97.50     1     5     1       36     46.0     54.6     54.0     14.55     3601.00     182     103.00     1     6     1       37     47.5     56.4     55.8     14.	25	31.5	37.8	37.2	10.15	2501.00	126	42.50		5		4
28     36.0     42.6     42.0     11.35     2801.00     142     59.00     8       29     37.0     43.8     43.2     11.75     2901.00     146     64.50     9       30     38.5     45.6     45.0     12.15     3001.00     152     70.00     1     0       31     39.5     47.4     46.8     12.55     3101.00     158     75.50     1     1     1       32     41.0     48.6     48.0     12.95     3201.00     162     81.00     1     2     1       33     42.5     50.4     49.8     13.35     3301.00     168     86.50     1     3     1       34     43.5     51.6     51.0     13.75     3401.00     172     92.00     1     4     1       35     45.0     53.4     52.8     14.15     3501.00     178     97.50     1     5     1       36     46.0     54.6     54.0     14.55     3601.00     182     103.00     1     6     1       37     47.5     56.4     55.8     14.95     3701.00     188     108.50     1     7     1       38     48.5     57.6 <td>26</td> <td>33.5</td> <td>39.6</td> <td>39.0</td> <td>10.55</td> <td>2601.00</td> <td>132</td> <td>48.00</td> <td></td> <td>6</td> <td></td> <td>5</td>	26	33.5	39.6	39.0	10.55	2601.00	132	48.00		6		5
29       37.0       43.8       43.2       11.75       2901.00       146       64.50       9         30       38.5       45.6       45.0       12.15       3001.00       152       70.00       1       0         31       39.5       47.4       46.8       12.55       3101.00       158       75.50       1       1       1         32       41.0       48.6       48.0       12.95       3201.00       162       81.00       1       2       1         33       42.5       50.4       49.8       13.35       3301.00       168       86.50       1       3       1         34       43.5       51.6       51.0       13.75       3401.00       172       92.00       1       4       1         35       45.0       53.4       52.8       14.15       3501.00       178       97.50       1       5       1         36       46.0       54.6       54.0       14.55       3601.00       182       103.00       1       6       1         37       47.5       56.4       55.8       14.95       3701.00       188       108.50       1       7       1     <	27	34.5	40.8	40.2	10.95	2701.00	136	53.50		7		6
30     38.5     45.6     45.0     12.15     3001.00     152     70.00     1     0       31     39.5     47.4     46.8     12.55     3101.00     158     75.50     1     1     1       32     41.0     48.6     48.0     12.95     3201.00     162     81.00     1     2     1       33     42.5     50.4     49.8     13.35     3301.00     168     86.50     1     3     1       34     43.5     51.6     51.0     13.75     3401.00     172     92.00     1     4     1       35     45.0     53.4     52.8     14.15     3501.00     178     97.50     1     5     1       36     46.0     54.6     54.0     14.55     3601.00     182     103.00     1     6     1       37     47.5     56.4     55.8     14.95     3701.00     188     108.50     1     7     1       38     48.5     57.6     57.0     15.35     3801.00     192     114.00     1     8     1	28	36.0	42.6	42.0	11.35	2801.00	142	59.00		8		7
31     39.5     47.4     46.8     12.55     3101.00     158     75.50     1     1     1       32     41.0     48.6     48.0     12.95     3201.00     162     81.00     1     2     1       33     42.5     50.4     49.8     13.35     3301.00     168     86.50     1     3     1       34     43.5     51.6     51.0     13.75     3401.00     172     92.00     1     4     1       35     45.0     53.4     52.8     14.15     3501.00     178     97.50     1     5     1       36     46.0     54.6     54.0     14.55     3601.00     182     103.00     1     6     1       37     47.5     56.4     55.8     14.95     3701.00     188     108.50     1     7     1       38     48.5     57.6     57.0     15.35     3801.00     192     114.00     1     8     1	29		43.8	43.2		2901.00		64.50		9		8
32     41.0     48.6     48.0     12.95     3201.00     162     81.00     1     2     1       33     42.5     50.4     49.8     13.35     3301.00     168     86.50     1     3     1       34     43.5     51.6     51.0     13.75     3401.00     172     92.00     1     4     1       35     45.0     53.4     52.8     14.15     3501.00     178     97.50     1     5     1       36     46.0     54.6     54.0     14.55     3601.00     182     103.00     1     6     1       37     47.5     56.4     55.8     14.95     3701.00     188     108.50     1     7     1       38     48.5     57.6     57.0     15.35     3801.00     192     114.00     1     8     1	30	38.5	45.6	45.0	12.15	3001.00	152	70.00	1	0		9
33     42.5     50.4     49.8     13.35     3301.00     168     86.50     1     3     1       34     43.5     51.6     51.0     13.75     3401.00     172     92.00     1     4     1       35     45.0     53.4     52.8     14.15     3501.00     178     97.50     1     5     1       36     46.0     54.6     54.0     14.55     3601.00     182     103.00     1     6     1       37     47.5     56.4     55.8     14.95     3701.00     188     108.50     1     7     1       38     48.5     57.6     57.0     15.35     3801.00     192     114.00     1     8     1				-							1	0
34     43.5     51.6     51.0     13.75     3401.00     172     92.00     1     4     1       35     45.0     53.4     52.8     14.15     3501.00     178     97.50     1     5     1       36     46.0     54.6     54.0     14.55     3601.00     182     103.00     1     6     1       37     47.5     56.4     55.8     14.95     3701.00     188     108.50     1     7     1       38     48.5     57.6     57.0     15.35     3801.00     192     114.00     1     8     1											1	1
35     45.0     53.4     52.8     14.15     3501.00     178     97.50     1     5     1       36     46.0     54.6     54.0     14.55     3601.00     182     103.00     1     6     1       37     47.5     56.4     55.8     14.95     3701.00     188     108.50     1     7     1       38     48.5     57.6     57.0     15.35     3801.00     192     114.00     1     8     1											1	2
36     46.0     54.6     54.0     14.55     3601.00     182     103.00     1     6     1       37     47.5     56.4     55.8     14.95     3701.00     188     108.50     1     7     1       38     48.5     57.6     57.0     15.35     3801.00     192     114.00     1     8     1											1	3
37     47.5     56.4     55.8     14.95     3701.00     188     108.50     1     7     1       38     48.5     57.6     57.0     15.35     3801.00     192     114.00     1     8     1											1	4
38         48.5         57.6         57.0         15.35         3801.00         192         114.00         1         8         1											1	5
											1	6
08   00.0   03.4   00.0   10.70   0301.00   190   119.50   1   9   1												7 8
40 51.5 61.2 60.6 16.15 4001.00 204 125.00 2 0 1											1	9
											2	0
											2	1
											2	2
											2	3



45	57.5	68.4	67.8	18.15	4501.00	228	152.50	2	5	2	4
			ta Configura				related Data (				•
PID	84	117	118	168	191	120	177	16			63
PID	Road	Primary	Second.	Battery	Output Shaft	H-retarder					
Step	Speed	Pressure	Pressure	Potential	Speed	Oil Temp.	Tran. #1 Oil	Rar			nge ined
	(MPH)	(PSI)	(PSI)	(V)	(RPM)	(F)	Temp (F)	Sele			
46	59.0	70.2	69.6	18.55	4601.00	234	158.00	2	6	2	5
47	60.0	71.4	70.8	18.95	4701.00	238	163.50	2	7	2	6
48	61.5	73.2	72.6	19.35	4801.00	244	169.00	2	8	2	7
49	62.5	74.4	73.8	19.75	4901.00	248	174.50	2	9	2	8
50	63.5	76.2	75.6	20.15	5001.00	254	180.00	3	0	2	9
51	65.5	78.0	77.4	20.55	5101.00	260	185.50	3	0	3	0
52	66.5	79.2	78.6	20.95	5201.00	264	191.00	3	0	3	0
53	68.0	81.0	80.4	21.35	5301.00	270	196.50	3	0	3	0
54	69.0	82.2	81.6	21.75	5401.00	274	202.00	3	0	3	0
55	70.5	84.0	83.4	22.15	5501.00	280	207.50	3	0	3	0
56	71.5	85.2	84.6	22.55	5601.00	284	213.00	3	0	3	0
57	73.0	87.0	86.4	22.95	5701.00	290	218.50	3	0	3	0
58	74.0	88.2	87.6	23.35	5801.00	294	224.00	3	0	3	0
59	75.5	90.0	89.4	23.75	5901.00	300	229.50	3	0	3	0
60	77.0	91.8	91.2	24.15	6001.00	306	235.00	3	0	3	0
61	78.0	93.0	92.4	24.55	6101.00	310	240.50	3	0	3	0
62	79.5	94.8	94.2	24.95	6201.00	316	246.00	3	0	3	0
63	80.5	96.0	95.4	25.35	6301.00	320	251.50	3	0	3	0
64	82.0	97.8	97.2	25.75	6401.00	326	257.00	3	0	3	0
65	83.0	99.0	98.4	26.15	6501.00	330	262.50	3	0	3	0
66	84.5	100.8	100.2	26.55	6601.00	336	268.00	3	0	3	0
67	85.5	102.0	101.4	26.95	6701.00	340	273.50	3	0	3	0
68	87.0	103.8	103.2	27.35	6801.00	346	279.00	3	0	3	0
69	88.0	105.0	104.4	27.75	6901.00	350	284.50	3	0	3	0
70	89.5	106.8	106.2	28.15	7001.00	356	290.00	3	0	3	0
71	91.0	108.6	108.0	28.55	7101.00	362	295.50	3	0	3	0
72	92.0	109.8	109.2	28.95	7201.00	366	301.00	3	0	3	0
73	93.5	111.6	111.0	29.35	7301.00	372	306.50	3	0	3	0
74	94.5	112.8	112.2	29.75	7401.00	376	312.00	3	0	3	0
75	96.0	114.6	114.0	30.15	7501.00	382	317.50	3	0	3	0
76	97.0	115.8	115.2	30.55	7601.00	386	323.00	3	0	3	0
77	98.5	117.6	117.0	30.95	7701.00	392	328.50	3	0	3	0
78	99.5	118.8	118.2	31.35	7801.00	396	334.00	3	0	3	0
79	101.0	120.6	120.0	31.75	7901.00	402	339.50	3	0	3	0
80	102.5	122.4	121.8	32.15	8001.00	408	345.00	3	0	3	0
81	103.5	123.6	123.0	194.35	8420.00	412	350.50	3	0	3	0
82	105.0	125.4	124.8	356.60	8839.25	418	356.00	3	0	3	0
83	106.0	126.6	126.0	518.85	9258.50	422	361.50	3	0	3	0
84	107.5	128.4	127.8	681.10	9677.75	428	367.00	3	0	3	0
85	107.5	129.6	129.0	843.30	10096.75	432	372.50	3	0	3	0
86	110.0	131.4	130.8	1005.55	10516.00	438	378.00	3	0	3	0
87	111.0	132.6	132.0	1167.80	10935.25	442	383.50	3	0	3	0
88	111.5	134.4	133.8	1330.05	11354.50	448	389.00	3	0	3	0
89	113.5	135.6	135.0	1492.25	11773.50	452	394.50	3	0	3	0
90	115.0	137.4	136.8	1654.50	12192.75	452	400.00	3	0	3	0
91	116.5	137.4	138.6	1816.75	12192.75	464	1179.00	3	0	3	0
91	110.5	138.2	130.0	1010.73	12012.00	404	1179.00	J	U	3	U



	ABS related Data Configuration				Transmission related Data Configuration						
PID	84	117	118	168	191	120	177	162		163	
Step	Road Speed (MPH)	Primary Pressure (PSI)	Second. Pressure (PSI)	Battery Potential (V)	Output Shaft Speed (RPM)	H-retarder Oil Temp. (F)	Tran. #1 Oil Temp (F)	Range Selected		Range Attained	
92	117.5	140.4	139.8	1979.00	13031.25	468	1958.25	3	0	3	0
93	119.0	142.2	141.6	2141.20	13450.25	474	2737.50	3	0	3	0
94	120.0	143.4	142.8	2303.45	13869.50	478	3516.50	3	0	3	0
95	121.5	145.2	144.6	2465.70	14288.75	484	4295.75	3	0	3	0
96	122.5	146.4	145.8	2627.95	14708.00	488	5075.00	3	0	3	0
97	124.0	148.2	147.6	2790.15	15127.00	494	5854.00	3	0	3	0
98	125.0	149.4	148.8	2952.40	15546.25	498	6633.25	3	0	3	0
99	126.5	151.2	150.6	3114.65	15965.50	504	7412.50	3	0	3	0
100	127.5	153.0	153.0	3276.75	16383.75	510	8191.75	3	0	3	0

### 3.7. Change Engine Message ID (For Plus Editions Only).

The default engine message ID for Au J1708/J1587 Simulator is 128 (Engine #1), as shown in Figure 3 - 7.

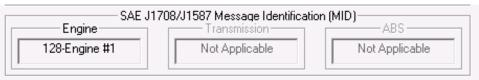
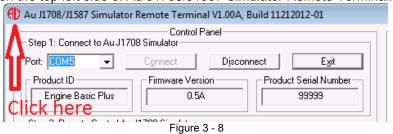


Figure 3 - 7 Message ID

For Engine Basic Plus edition and Engine Premium Plus edition, there are 6 optional Engine Message ID available: 128 - Engine #1 (default), 175 - Engine #2, 183- Engine #3, 184- Engine #4, 185- Engine #5, 186- Engine #6.

Engine Message ID can be chose from the remote terminal GUI.

Step 1: Click the Au logo on the top left side of Au J1708/J1587 Simulator Remote Terminal.



Step 2: Click "About J1708 Simulator ..."

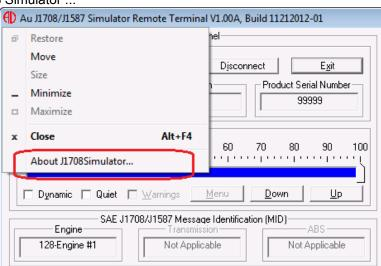


Figure 3 - 9



Step 3: Click "Proceed to Change MID"

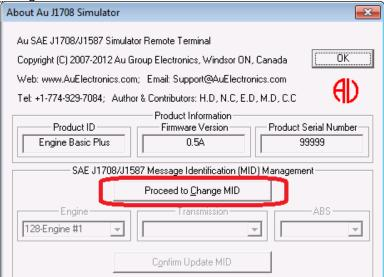


Figure 3 - 10

Step 4: Select "175-Engine #2" from the Engine MID dropdown list.

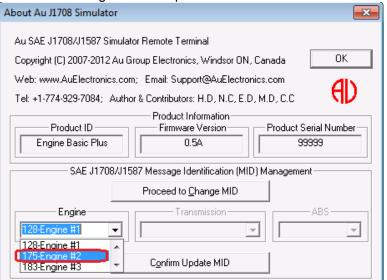


Figure 3 - 11

Step 5: Click "Confirm Update MID" button:

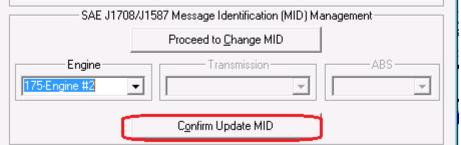


Figure 3 - 12



# **Appendex A - Remote Terminal Installation Guide**

A remote terminal program can be used to control and display detail information of simulated J1708 signals on a PC screen. Flowing is the step by step guide on how to install the Remote Terminal program.

1. Double click the "Au Setup J1708 Simulator Remote Terminal V1.00A Build 11262012-01" application file in the

software disc, as shown in Figure A-1.



Figure A-

- 2. "Welcome to the Au J1708/J1587 Simulator Remote Terminal Ver 1.00A Setup Wizard" window pop up, click "Next" to continue (Figure A-2).
- "License Agreement" window pop up, please read the license agreement and select "I accept the agreement", click "Next" to continue (Figure A-3).

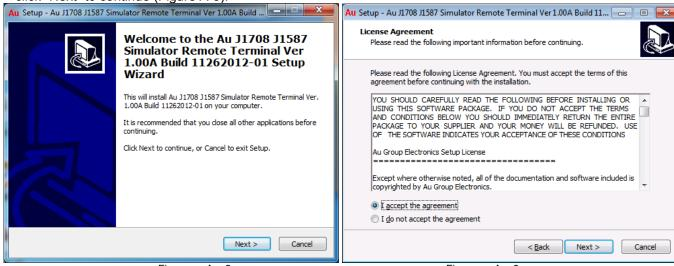
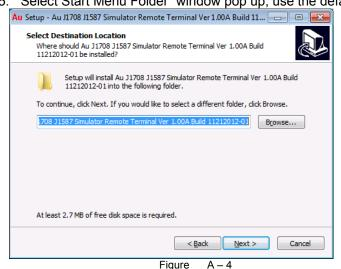


Figure A – 2 Figure A – 3

4. "Select Destination Location" window pop up, use the default folder, and click "Next" to continue (Figure A-4).5. "Select Start Menu Folder" window pop up, use the default folder and click "Next" to continue (Figure A-5).



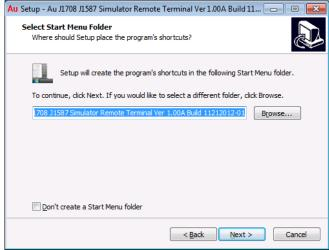


Figure A –



"Select Additional Tasks" window pop up, check both "Create a desktop icon", and "Create a Quick Launch icon", click "Next" to continue (Figure A-6).

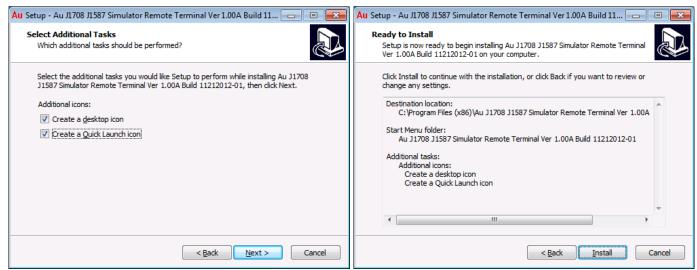


Figure A - 6

Figure A - 7

- 7. "Ready to Install" window pop up, click "Install" (Figure A-7)
- 8. Check "Launch Au J1708 Simulator Remote Terminal Version 1.00A", click "Finish" (Figure A-8), Au J1708 Simulator Remote Terminal will be launched (as shown in Figure 3 1).

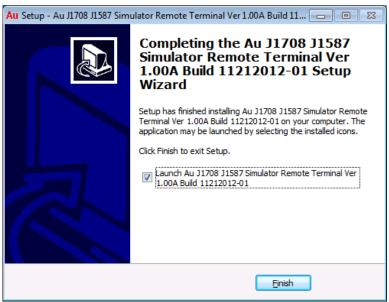


Figure A – 8



# Appendex B - Firmware upgrade with Au PIC Serial Bootloader

With the built-in Serial Bootloading feature, future released firmware of Au J1708/J1587 Simulator can be in-filed updated in a few minutes.

### B-1 What's needed Before Install Au PIC Bootloader?

- 1. A PC equipped with serial port or PC equipped with USB port + "USB to Serial Adapter".
- 2. Serial cable to connect a PC to a PIC target board.
- 3. Au PIC Bootloader installation program (it is available through Au Group Electronics)
- 4. An encrypted PIC-code file with extension of "Aud" (it will be provided by Au Group Electronics for different products, e.g. Au J1708/J1587 Simulator, etc.)

### B-2 How to Install Au PIC Bootloader?

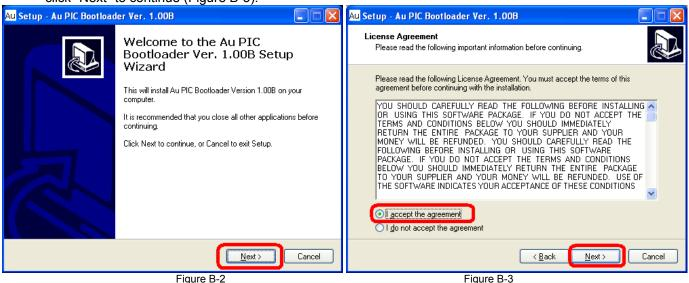
**Note:** If you have previously installed the Au PIC Bootloader on your PC, please skip step 1 to step 8, and start with step 9.

1. Double click icon of the "Setup Au PIC Bootloader V1.00B" to start installing Au PIC Bootloader, as shown in Figure B-1



"Welcome to the Au PIC Bootloader Ver 1.00B Setup Wizard" window show up, click "Next" (Figure B- 2)

3. "License Agreement" window show up, read the license agreement and select "I accept the agreement", then click "Next" to continue (Figure B-3).



4. "Select Destination" window shows up, use default path: C:\Program Files\ AU PIC Bootloader", then click "next" to continue (Figure B-4).

 "Select Start Menu Folder" window show up, use default setting "AU PIC Bootloader", then click "next" (Figure B-5).



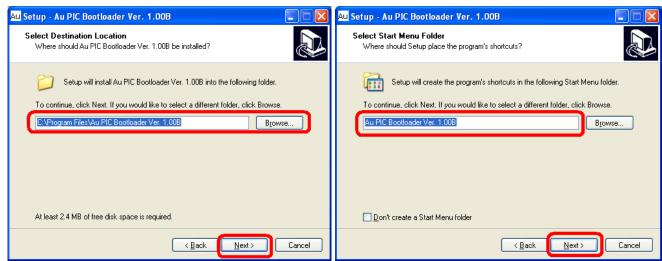
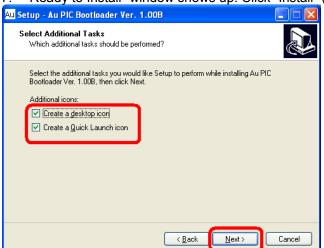


Figure B-4

Figure B-5

"Select Additional Task" window shows up, check both "Create a desktop icon" and "Create a quick launch icon", and then click "next" to continue (Figure B-6).

"Ready to Install" window shows up. Click "Install" (Figure B-7).



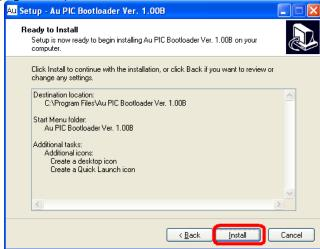


Figure B-6

Figure B-7

- 8. After a few seconds, "Completing the Au PIC Bootloader Setup Wizard" window shows up, check "Launch Au PIC Bootloader Ver. 1.00B", click "Finish" to exit setup (Figure B-8).
- 9. Au PIC18 Bootloader is launched, as shown in Figure C-9



Figure B-8

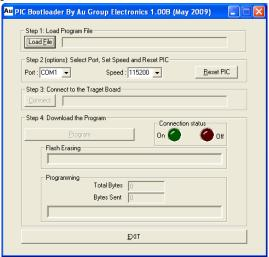


Figure B-9



#### B-3 How to Use Au PIC Bootloader?

Note: Following will demonstrate how to use Au PIC Bootloader to upgrade Au J1708 Simulator firmware from 0.1A to 0.2A.

#### Step 1. Load Program File:

Connect Au J1708 Simulator to a PC, then click "Load File" button (Figure B-10). Select file type with ".Aud" extension, then click "Open"

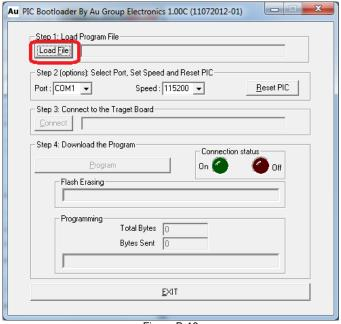


Figure B-10

### Step 2. Select port, set speed, and Reset PIC and Connect

- Select proper serial communication port, which is used to connect with Au J1708 Simulator.
- · Set the communication Baud Rate at 115200 bps
- Click "Reset PIC" button. "Warning" LED on device will blink.
- Within 10 seconds, click "Connect" button (Figure B-11).

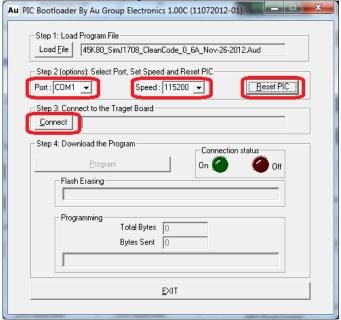


Figure B-11

Note: There is a 10 seconds time-out period to let the Bootloader program to connect with Au J1708 Simulator, if user failed to do so, please click "Reset PIC".



During programming, the " **Warning** "LED on Au J1939 Simulator will be constant on, also the connection status indicator – the Green light on Au PIC Bootloader GUI will be on, notice that "Program" button now has been activated. Also the target board PIC Bootloader information "Au--232E6" will show up, as shown in Figure B-12.

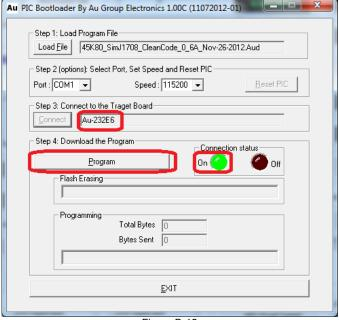


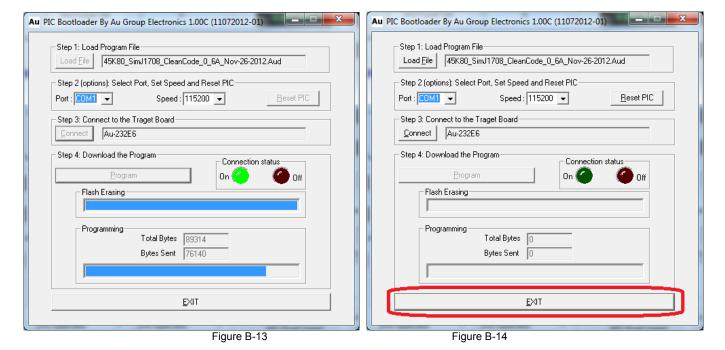
Figure B-12

#### Step 3. Download program to Au J1708/J1587 Simulator

Click "Program" button (Figure B-12).

The flash of the Au J11708 Simulator will be erased first, it takes a few seconds. Then the pre-loaded "xxxx.Aud" file will be programmed into Au J1708 Simulator, and the programming status will show up (Figure B-13).

This process may take a few minutes depending on the file size and communication speed. When programming finished, click "EXIT" to exit Bootloader mode (Figure B-14).



The Au J1708 Simulator new firmware has been upgraded to the device.



# **Appendex C - License Management**

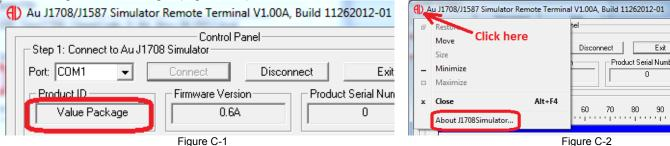
Upgrading Au J1708/J1587 Simulator license can be done in-field in a few seconds. Providing the J1708/J1587 Simulator device is hooked up to PC and license upgrade code is ready.

### C-1 What is needed to upgrade Au J1708/J1587 Simulator License?

- Order license upgrade code from the following web link (Item #: LICJ1708-XXX, refer to figure 1- 7 for detail): http://www.auelectronics.com/products/system/simj1708.html
- 2. A PC equipped with serial port and a RS232 Serial extension cable (Item # CBL-RS232-01) or a PC equipped with USB port and a "USB to Serial Converter Cable" (Item #: CBL-USB-232).
- 3. Au J1708/J1587 Simulator.
- 4. Au J1708/J1587 Simulator Remote Terminal. (Refer to Appendix A for how to install)

### C-2 Step by Step License Upgrading Procedure

- 1. Connect PC with Au J1708/J1587 Simulator.
- Launch Au J1708/J1587 Simulator Remote Terminal program, select the Serial Communication Port that was
  used to connect J1708/J1587 Simulator, e.g. COM1, then click "Connect" button, notice that Product ID
  showing "Value Package" (Figure C-1)



- Click Au Logo on the top left corner of Au J1708 Simulator Remote Terminal, then click "About J1708 Simulator ..." as shown in Figure C - 2.
- 4. "About Au J1708/J1587 Simulator" window show up (Figure C-3). Enter a validate license code, and then click "Validate license" button. Note: Each Au J1708/J1587 Simulator will have a unique Serial Number and may have a different Product ID (J1708/J1587 Simulator Edition). If the license code is invalid, an error message will be pop up, as shown in Figure C-4.

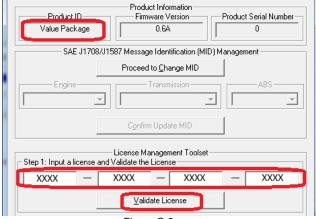


Figure C-3



Figure C-4



 After a validate license is entered, Updated license Information will display, as demonstrated here in Figure C-5, J1708 Simulator Value Package edition will be upgraded to Engine Basic Plus Edition, click "Update License" button.

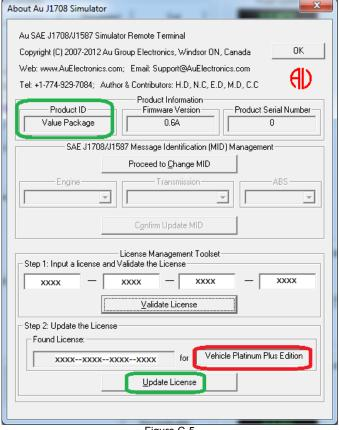


Figure C-5

6. When it is updated successfully, a beep will be heard. About J1708 Simulator window will close automatically, and the Product ID (Edition of J1708/J1587 Simulator) will update to the new edition (Vehicle Platinum Plus Edition in this demonstration, as shown in Figure C-6).

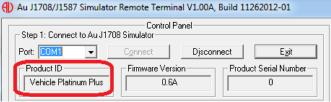


Figure C-6

#### **Thank You**

Thank you for choosing Au Group Electronics products. Should you have any question or comments, please contact us at:

support@AuElectronics.com

Please visit our website for recent product releases and the latest news.

www.AuElectronics.com

Our products can be ordered 24/7 at our on-line store:

www.AuElectronics.com/Products

We look forward to serving you again in the near future.

This Document is printed in Canada on 100% Post-Consumer Recycled Paper.